GARTEUR

ANNUAL REPORT 2016



GROUP FOR AERONAUTICAL RESEARCH AND TECHNOLOGY IN EUROPE



GARTEUR ANNUAL REPORT 2016

Contents

1	INTRODUCTION			
2	EXECUTIVE SUMMARY4			
3	GARTE	UR COUNCIL	5	
3.1	Cha	airmanship and membership	5	
3.2	GA	RTEUR meetings	5	
3.3	GA	RTEUR Road-map	6	
3.4	GA	RTEUR website	7	
3.5	GA	RTEUR certificates	7	
4	THE EU	IROPEAN AERONAUTICS RTD ENVIRONMENT	8	
4.1	Civ	il aeronautics	8	
	4.1.1	Strategic direction of European R&I	8	
	4.1.2	Strategic Research and Innovation Agenda (SRIA)	8	
	4.1.3	GARTEUR and ACARE	9	
4.2	4.2 Military aeronautics		10	
	4.2.1	European Defence Action Plan	10	
	4.2.2	Single European Sky Military Aviation Board	10	
	4.2.3	European Union-funded defence research	11	
	4.2.4	Air-to-Air Refuelling and Remotely Piloted Aircraft System programmes	11	
5	SUMMA	RY OF GARTEUR TECHNICAL ACTIVITIES	13	
5.1	Group of Responsables – Aerodynamics (AD)15			
5.2	Group of Responsables – Aviation Security (AS) 23			
5.3				
		I)		
5.4	Group of Responsables – Helicopters (HC)			
5.5	Group of Responsables – Structures and Materials (SM)44			

GARTEUR GROUP FOR AERONAUTICAL RESEARCH AND TECHNOLOGY IN EUROPE FRANCE GERMANY ITALY THE NETHERLANDS SPAIN SWEDEN UNITED KINGDOM

6	GARTEUR SUCCESS STORIES AND LINKS TO OTHER EUROPEAN PROGRAMMES				
6.1	GARTEUR success stories 49				
	6.1.1 GoR AD AG52: Surrogate-Based Global Optimization Methods in Aerodynamic Design				
	6.1.2 GoR SM AG33: RTM Material Properties During Curing				
6.2	Links with other European Programmes53				
7	REFERENCES				
8	LIST OF TABLES AND FIGURES 57				
9	APPENDIX				
9.1	Appendix 1 GARTEUR Organisation 59				
9.2	Appendix 2 Overview of GARTEUR Technical Activities				
9.3	Appendix 3 Participation in Action Groups by Nations/Organisations in 201661				
9.4	Appendix 4 Resources deployed within Action Groups				
9.5	5 Appendix 5 GARTEUR Reports				
9.6	Appendix 6 List of abbreviations63				

1 INTRODUCTION

GARTEUR was established in 1973 to facilitate research and technology (R&T) collaboration in aeronautics between European countries. It represents a unique forum, providing the only framework for civil and military R&T collaboration across Europe. Drawing upon leading R&T representatives from government departments, national research institutions and industry, GARTEUR addresses the challenges of aeronautics through its Groups of Responsables (GoRs) and Action Groups (AGs).

In January 2016 the United Kingdom assumed the biennial chairmanship of GARTEUR, succeeding France. The UK thanks France for its excellent chairmanship over the past three years. Administrative and strategic support to the UK chair has been provided by the UK Aerospace Technology Institute (ATI) – an organisation created by the UK government and aerospace industry in 2013 to create and implement a technology strategy for civil aerospace in the UK.

The UK chairmanship has focused on developing a strategic road-map for GARTEUR, providing a clear illustration of the past and present work of the Action Groups and providing guidance on future research projects. It proposes to bring research within GARTEUR in line with the Strategic Research and Innovation Agenda (SRIA) of the Advisory Council for Aviation Research in Europe (ACARE), while still allowing scope for radical innovation and the low technology readiness level (TRL) research that lies at the heart of GARTEUR. In June 2016, GARTEUR took the initial steps towards this aim by holding a road-mapping session attended by GARTEUR Council members and the chairs of the Groups of Responsables. During the remainder of 2016 the road-map continued to develop and is expected to be ratified by the council in 2017.

The UK is grateful to its GARTEUR colleagues for their support and collaboration, in particular to those French, German, Swedish and Dutch colleagues who hosted GARTEUR meetings during 2016.

2 EXECUTIVE SUMMARY

This 2016 report summarises the main actions of the council and the scientific and technological progress made by the five GoRs. The report has been prepared by the executive committee for the 63rd council meeting that will be held on the 16th & 17th November 2017 in the UK.

Chapter 3 provides a summary of council activities, including the changes in chairmanship and membership, and information on the GARTEUR road-map. A list of colleagues receiving certificates in recognition of their services to GARTEUR is included, along with information on the GARTEUR website.

Chapter 4 reports on the European aeronautical R&T environment by highlighting the importance of Horizon 2020, Flightpath 2050 and the ACARE Strategic Research and Innovation Agenda (SRIA) to civil aviation. The close involvement of GARTEUR members with ACARE is also described. Developments in military aeronautical strategy within Europe are also discussed, with information provided on the European Defence Action Plan, the military perspective on the Single European Sky programme and the benefits that may be available to aeronautic development from EU-funded defence research.

GARTEUR scientific and technical activities are reported in chapter 5, with each of the five GoRs presenting a summary of their work during 2016. This document is accompanied by annexes presenting a more detailed account of GoR activities; these are available in electronic format from the GARTEUR website at http://www.garteur.org/index.html.

Chapter 6 provides two success stories which provide examples of the benefits of GARTEUR membership in facilitating excellent research.

Finally, the appendix includes various administrative details pertaining to the GARTEUR organisation and GoR activities.

3 GARTEUR COUNCIL

3.1 Chairmanship and membership

On 1st January 2016, the United Kingdom succeeded France as chair of GARTEUR. The UK chairmanship will last for two years, ending on 31st December 2017, when the chair is passed to Spain.

During 2016 the chairman of the council was Louis Barson of the Department of Business, Energy and Industrial Strategy (BEIS), with Malcolm Scott of the Aerospace Technology Institute (ATI) as chairman of the executive committee. Due to career developments, Louis Barson stepped down in 2016 and is succeeded by Paul Griffiths, also of BEIS.

Two secretaries, Ioannis Goulos from Cranfield University and George Kwofie from Cranfield Aerospace, served GARTEUR sequentially during 2016.

Henk van Leeuwen of The Netherlands, retired from his position as a national delegate of the council after lengthy service. The remaining council members are unchanged since 2015. See appendix 1 for a full list of council, executive committee and GoR members.

3.2 GARTEUR meetings

GARTEUR council meetings and executive committee meetings are both biannual events. Prior to the council meetings the GoR chairs and executive committee members meet to discuss the scheduled topics for the council in detail and to prepare proposals for the council. The council meetings bring together the members of the national delegations with the GoR chairs. These meetings provide a vital opportunity for the GoR chairs to inform the council on the research being undertaken by their action groups and exploratory groups and to introduce potential new areas of interest. During these meetings, each delegation provides an update on recent developments at national level in research and development in civil and military aeronautics. The multidisciplinary nature of the council meetings provides excellent opportunities for dynamic collaboration and an exchange of expertise and varied perspectives.

In 2016 the C60 meeting held in Paris, France on 17th and 18th March, was the first meeting of the UK chairmanship and was chaired by Louis Barson. Gratitude was expressed for the excellent chairmanship delivered by the French during the preceding years. Looking forward to the two-year British chairmanship, Mr Barson stated that the focus would be on improving the impact of GARTEUR through

actioning road-mapping activities. Subsequently a dedicated road-mapping session was convened for the GoR chairs and council members during June of that year, to ensure that GARTEUR remains focused and committed to the major challenges being addressed by pan-European aerospace research and innovation.

During 2016 an executive committee meeting was held in Stockholm, Sweden on 13th September, as a precursor to the 61st council meeting held in Hamburg, Germany on 13th and 14th October. During the council meeting, the chair of GoR Aerodynamics, Harmen van der Ven, reported on the effectiveness of the June road-mapping session and led a discussion on the results and actions arising from the meeting. The GARTEUR road-map is discussed in detail in the following section.

The council meeting also provided an opportunity to host Sebastiano Fumero, head of the aviation unit at the European Commission directorate general for research and innovation. Dr Fumero discussed some of the significant issues the Commission is currently considering and the future of the next Framework Programme following Horizon 2020.

3.3 GARTEUR Road-map

With an aeronautical research and technology portfolio spanning more than 40 years, GARTEUR has delivered a wealth of leading-edge projects. Although mostly low TRL, the majority of current projects remain broadly guided by the targets set out in the ACARE Strategic Research and Innovation Agenda (SRIA), as well as defence drivers set out by the respective governments of the GARTEUR delegations. At the highest level, the purpose of the GARTEUR road-map is to permit a review of past and current GARTEUR activities, thus ensuring a common research goal within GARTEUR and alignment with wider European activities.

By giving visibility to past, current and potential future projects across the five GoRs, the chairs and members of the GoRs can systematically review the relevance of their action groups, exploratory groups or EU collaborations to the wider GARTEUR strategy, in addition to identifying links and interdependency between projects. The road-map enables them to identify collaboration opportunities both within and across the GoRs, and provides a way to measure impact against ACARE and defence targets.

By the end of 2016 the GoR chairs had completed most preliminary work with regards to road-mapping and are now in a strong position to consider the importance of this strategy to GARTEUR and the type of tools they need to facilitate its use.

Decisions on the long-term use of the road-map are scheduled to be made at the 62nd council meeting in March 2017.

3.4 GARTEUR website

The GARTEUR website is accessible at www.garteur.org and provides information on the mission, principles and background of GARTEUR, along with access to information and reports from the five GoRs. Contact details and information on how to be involved in GARTEUR research are also provided, along with links to the national strategic documents of the GARTEUR countries.

For the use of the GoRs, the site is also used as a depository for minutes and other documents. During 2016 the website was regularly updated by the secretary.

3.5 GARTEUR certificates

In 2016 GARTEUR certificates were awarded to past members of the council, GoR chairs, industry points of contact (IPoCs), and secretaries, in recognition and appreciation of services rendered to GARTEUR.

France		
Anne-Laure Delot	GARTEUR secretary 2013 to 2015	ONERA
Odile Parnet	Member of GoR Helicopters	AIRBUS
Virginie Wiels	Chair of GoR Aviation Security	ONERA
Germany		
Philipp Krämer	Member of GoR Helicopters	AIRBUS
The Netherlands		
Henk van Leeuwen	Council member	NLR
Rob Ruigrok	Chair of GoR Flight Mechanics, Systems & Integration	NLR
Henri de Vries	Member of GoR Structures & Materials	NLR
Sweden		
Renaud Gutkin	Member of GoR Structures & Materials	SICOMP
UK		
Louis Barson	GARTEUR Council Chair for 2016	BEIS
Ioannis Goulos	GARTEUR secretary 2016	ATI
George Kwofie	GARTEUR secretary 2016	ATI
Mark White	Chair of GoR Helicopters	Liverpool University
	Table 1 Awardees of GARTELIR Certificates	

Table 1 Awardees of GARTEUR Certificates

4 THE EUROPEAN AERONAUTICS RTD ENVIRONMENT

4.1 Civil aeronautics

Civil aeronautics research and technology development (RTD) in Europe is centred around the research calls associated with the EU Framework Programmes.

The current Framework Programme - Horizon 2020 - has been apportioned over €70 billion in grants, loans and incentives over seven years (2013-2020) for researchers, engineers and entrepreneurs and as the largest EU Framework Programme, it is funding a considerable number of initiatives that will have a positive impact on Europe by unlocking innovation, providing the funds necessary to encourage and enable scientific and technological breakthroughs.

For aeronautics, Horizon 2020 provides funding aimed at resource efficient transport that respects the environment by making aircraft, vehicles and vessels cleaner and quieter. Horizon 2020 is also aimed at creating better mobility, less congestion and more safety and security.

4.1.1 Strategic direction of European R&I

The European Commission's Flightpath 2050 document outlines long-term goals associated with meeting society's needs for more efficient and environmental friendly air transport, as well as maintaining global leadership for the European aerospace industry. It is therefore a crucial reference document for organisations in Europe and serves as the basis for the research calls within Horizon 2020 and the research projects that GARTEUR chooses to undertake.

Along with the Flightpath 2050 reference document, the Advisory Council for Aviation Research and Innovation in Europe (ACARE) advises the European Commission on all aspects of aviation research and innovation in Europe and in its role as a European Technology Platform (ETP), it has a specific function to develop an industry-focused Strategic Research and Innovation Agenda (SRIA) for action at EU and national levels.

4.1.2 Strategic Research and Innovation Agenda (SRIA)

The SRIA provides a road-map for aviation research, development and innovation in Europe and sets out areas of long-term research that support the Flightpath 2050 goals.

Comprised of two volumes, Volume 1 of the SRIA builds on Flightpath 2050, providing additional detail and explanation around the five central research themes;

- Meeting market and societal needs;
- Maintaining and extending industrial leadership;
- Protecting the environment and the energy supply;
- Ensuring safety and security and;
- Prioritising research, testing capabilities and education.

The purpose of volume 2 of the SRIA is to turn the high-level goals in Flightpath 2050 and Volume 1 into a series of specific and time-bound research and innovation objectives to guide the work of research and innovation teams across Europe.

Throughout 2016, the SRIA has been the subject of a review, in order to take into account developments that have happened since the document was last issued in 2004. Topics that have been identified as requiring modification include aviation security, the competitiveness of European manufacturing, the use of big data and an increasing focus on the inter-modality of transport. In addition, there is a desire to simplify the document and the revised document will be produced within the parameters of a simplified structure. The revision of Volume 1 was launched at the Paris Airshow in June 2017, with Volume 2 being updated later in 2017.

4.1.3 GARTEUR and ACARE

In addition to its responsibility for developing the SRIA, ACARE plays an integral role in advancing aviation innovation within Europe by developing policy positions on European aviation initiatives and working closely with EC officials to ensure that Horizon 2020 funding calls - as well as calls associated with the Clean Sky 2 and SESAR Joint Undertakings - are closely aligned with the SRIA.

Members of the GARTEUR Council are also heavily involved with ACARE and this ensures that GARTEUR's research interests are strategically aligned with the SRIA, ensuring that GARTEUR remains focused and committed to the major challenges being addressed by pan-European aerospace research and innovation.

GARTEUR's representatives within ACARE have emphasised that the innovation life-cycle needs to have the right mix of projects at all levels; covering the early, critical part of the innovation pipeline as well as the 'market readiness' associated with high TRL projects. GARTEUR supported the ACARE view – expressed within the ACARE input to the Horizon 2020 mid-term review - that further resources could

be allocated to low-mid TRL projects which are important to supporting the groundbreaking projects being undertaken by Clean Sky.

4.2 Military aeronautics

The European Defence Agency (EDA) is an intergovernmental agency of the Council of the European Union, comprising 28 members less Denmark and also including four non-EU member states through special administrative arrangements (EDA 2016b). Through close cooperation the EDA seeks to improve European defence through supporting the development of capabilities and nurturing technology and research to meet the future defence requirements and to promote defence interests in wider EU policies. The EDA operates at ministerial level and includes over 4000 national based experts collaborating on projects.

4.2.1 European Defence Action Plan

In September 2016 Jean-Claude Juncker, President of the European Commission called for the creation of a European Defence Fund as part of a new European Defence Action Plan, which was subsequently adopted by the European Commission (EDA 2016a). The fund will have two distinct structures known as windows, one focused on research into defence technologies and products and the other focused on financing the joint development of defence capabilities. The research and capability windows are expected to have budgets in the region of €90m until 2020 and €5bn per year respectively. The fund will aim to improve Europe's commitment to defence spending, in order to improve Europe's defence capabilities and also to strengthen the EU defence industry which is a major contributor to the European economy. In response to these developments the EDA is reviewing its engagement with industry and R&T.

4.2.2 Single European Sky Military Aviation Board

As Europe seeks to modernise its air traffic management with the Single European Sky (SES) programme, the EDA is ensuring that defence issues are strongly represented. The military have been likened to the largest airline in Europe with more than 11,000 aircraft currently stationed in Europe, contributing to more than 150,000 flights per year (EDA 2016c). To ensure the requirements of the military are represented, the EDA has established the SES Military Aviation Board (EDA 2016d). The Board held its first policy level meeting in May 2016, which brought together representatives from the participating Member States and yielded agreement on priorities regarding upcoming SES milestones from a military viewpoint.

GARTEUR-

4.2.3 European Union funded defence research

In 2016 the EDA became the conduit for the EU's pilot project to fund defence research. Having received 21 proposals from collaborators spanning 20 countries, the EDA awarded three grant agreements worth a total of \in 1.4m in October 2016 (EDA 2016a). Two of the awards are of particular interest to aeronautics, namely the 'Standardisation of Remotely Piloted Aircraft System (RPAS) Detect and Avoid (TRAWA)' which seeks to enable the widespread use of RPAS in non-segregated airspace in Europe through supporting the development of standards for the certification of detect and avoid solutions; and the 'Unmanned Heterogeneous Swarm of Sensor Platforms (EuroSWARM)' which expects to deliver a control and command architecture for autonomous and heterogeneous swarms of sensors, that may be applied to critical European and global challenges such as border control or surveillance-security. This pilot project is the first step in the EU's Preparatory Action on Common Security and Defence Policy Related Research, which has the ambition of developing a European Defence Research Programme (EDRP) as part of the EU's next Multiannual Financial Framework (2021-2027).

4.2.4 Air-to-Air Refuelling and Remotely Piloted Aircraft System programmes

Two new key capability programmes were established in 2016, both with strong aeronautical relevance (EDA 2016a). The Netherlands, a GARTEUR country, leads the Air-to-Air Refuelling (AAR) programming which seeks to tackle the European shortfall in suitable tanker aircraft. AAR is vital for air power protection and to sustain air combat operations. Since the Kosovo campaigns in 1999 it has been clear that Europe has relied heavily on American assets, with European tanker aircraft being too few and varying too greatly in types. Moving forward the European initiative is towards an increased AAR capacity with a reduced fragmentation of the fleet and compatibility with a wider range of air platforms, including near future RPAS. The second key capability programme with an aeronautical emphasis relates to the development of a European medium-altitude long endurance (MALE) RPAS that is to be operational by 2025. This objective is one of the five main RPAS field objectives being pursued by the EDA (EDA 2016e). The programme allows for a two year definition phase that is managed by OCCAR on behalf of GARTEUR countries France, Germany, Italy and Spain (OCCAR-EA 2016). The definition study is performed by three co-contractors: Airbus Defence and Space GmbH, Dassault Aviation and Leonardo S.p.a. The EDA is providing targeted support by facilitating the air traffic integration of the future systems and by establishing the RPAS Airworthiness Regulatory Framework. The framework encourages co-ordination between EU Member States and expects that common military airworthiness and



certification requirements for military RPAS will be available by 2018, which would lead to the operation of military RPAS in non-segregated airspace.

5 SUMMARY OF GARTEUR TECHNICAL ACTIVITIES

During 2016 the five GARTEUR Groups of Responsables continued to facilitate and deliver vital research in the field of aeronautics and the GARTEUR council had the pleasure of welcoming three new GoR chairs as the biennial rotation brought in new leadership. Herman van der Ven of the NLR succeeded Frank Ogilvie as chair of GoR Aerodynamics (AD), while Philippe Beaumier of ONERA replaced Mark White as chair of GoR Helicopter (HC) and Angela Vozella of CIRA replaced Virginie Wiels as chair of GoR Aviation Security (AS).

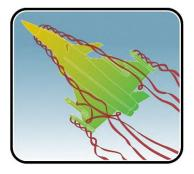
The GoRs are responsible for monitoring and encouraging the progress of action groups and exploratory groups. Such groups are collaborations of researchers from national aerospace institutes, universities and industry. Although GARTEUR is not a source of funding, the GoRs constitute a powerful network and provide a unique forum for aeronautical research in Europe. The GoRs will aid potential research consortiums by critically reviewing their proposed research objectives and methodologies. The GoRs will guide the embryonic research projects to remain consistent with the GARTEUR road-map, which in turn is in line with European aeronautical strategy, while also allowing scope for innovative research and the development of low TRL disruptive technologies. The GoRs, with the biannual council meetings providing excellent opportunities for the exchange of ideas and identification of dynamic partnerships.

In 2016 GoR AD had five action groups (AGs) and initiated four exploratory groups (EGs). Three of the five AGs have completed their technical activities and are mostly involved with the delivery of their final report. During 2016 GoR AD produced four conference papers and one book. The recently established GoR AS is considering the development of four new EGs and during 2016 placed particular emphasis on engaging industry in discussions on a shared approach to tackling the main research topics of this GoR. Six AGs and one EG were monitored by GoR HC with two of the AGs approaching their final stages of dissemination. During 2016 GoR HC AGs contributed to one journal article and fifteen conference papers. 2016 was a challenging year for GoR FM with budget reductions impacting on two EGs, preventing them from progressing onto action group status. However pilot papers explored the possibilities of future research in several topics. GoR SM continued to monitor the progress of two AGs and three EGs, with one of the EGs moving towards AG proposal.



A summary of the technical activities of GARTEUR is presented below; more detailed information on the research and administration relating to the GoRs can be found in the annexes to this report. An electronic copy of the annexes can be found on the GARTEUR website: http://www.garteur.org/index.html

5.1 Group of Responsables – Aerodynamics (AD)



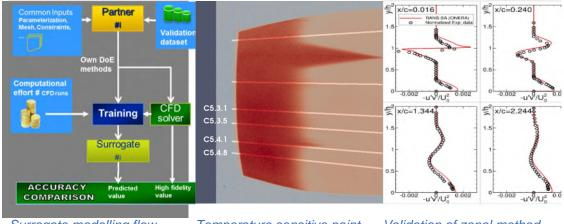
The GoR AD initiates and organises basic and applied research in aerodynamics. Whilst in general terms aerodynamics makes up the majority of the research done within the GoR, some work has a significant amount of multi-disciplinary content. This trend is driven by industrial interests, and the importance of multi-disciplinary work is likely to increase in the future.

The current scope of the aerodynamic activities in the GoR covers the following:

- Aerodynamics,
- Aero-thermodynamics,
- Aero-acoustics,
- Aero-(servo-) elasticity,
- Aerodynamic shape optimization,
- Aerodynamic systems integration.

In all fields a synergy between experiments and simulations is aimed for.





Surrogate modelling flow chart (AG-52)

(AG-55)

Temperature sensitive paint for transition detection (AG-53)

Validation of zonal method for co-flow of boundary layer and wake (AG-54)

DB: flow_000001_151020.vfr Cycle: 151020



Flare trajectory experiment Secondary inlets and outlets (EG-73)

Supersonic air intakes (EG-75)

Figure 1 Illustration of the Group of Responsables Aerodynamics

In 2016, GoR/AD monitored the following action groups:

AD/AG-51	Laminar-turbulent transition in hypersonic flows
	To understand and predict the triggering mechanisms for the
	transition to turbulence in hypersonic flows
	For better predictions of hypersonic flows
AD/AG-52	Surrogate-Based Global Optimization methods in aerodynamic
	design
	To develop and assess optimization methods using low-fidelity
	models
	For shorter time-to-market of new aircraft
AD/AG-53	Receptivity and Transition Prediction: Effects of surface irregularity
	and inflow perturbations
	To understand the effects of surface irregularities and inflow
	perturbations for the transition to turbulence over laminar wings
	For the improvement and maintenance of natural laminar wings
AD/AG-54	RANS-LES Interfacing for Hybrid and Embedded LES approaches
	To improve the turbulence resolving methods near boundary layers
	For better simulations of aerodynamic performance in off-design
	conditions
AD/AG-55	Countermeasure Aerodynamics
	To understand the aerodynamics of chaff and flares
	For improvement of the effectiveness of the countermeasures

The following Exploratory Groups were started:

AD/EG-72	Coupled fluid dynamics and flight mechanics simulation of very			
	flexible aircraft configurations			
	To develop and compare aero-servo-elastic models of very flexible			
	aircraft			
	For the multidisciplinary design and analysis of light-weight aircraft			
AD/EG-73	Secondary Inlets and Outlets for Ventilation			
	To redesign secondary inlets and outlets			
	For the reduction of parasitic drag and improved ventilation			
	performance			



AD/EG-74	Integration of Innovative Nozzle Concepts with Thrust Vectoring for
	Subsonic Aircraft
	To investigate the benefits of thrust vectoring for civil and military
	aircraft
	For possible new tail layouts due to increased control authority
AD/EG-75	Supersonic air intakes
	To understand and control the air flow in supersonic air intakes
	For better aerodynamic performance of supersonic aircraft

New topics which are under consideration are:

Vortical flows on transonic and supersonic slender configurations

To understand and predict flow separation on slender configurations

Simulation of the flow in S-ducts

To understand and predict the flow phenomena in curved inlets

Design of an experiment for the basic understanding of synthetic jets

To design a detailed experiment for the flow inside and outside a synthetic jet in cross flow

Laminar bubbles

To calibrate existing RANS turbulence models when laminar bubbles are present

Non-intrusive characterization of the laminar wing surface

To develop measurement techniques to detect transition on naturally laminar wings in real flight

In 2016, the first steps have been taken in the development of research road maps which will be used to identify knowledge gaps.



The membership of GoR-AD in 2016 is presented in the table below.

Chairman							
Harmen van der Ven	NLR	The Netherlands					
Vice-Chairman							
Fernando Monge	INTA	Spain					
Members							
Eric Coustols	ONERA	France					
Giuseppe Mingione	CIRA	Italy					
Heribert Bieler	Airbus Operations GmbH	Germany					
Per Weinerfelt	SAAB	Sweden					
Torsten Berglind (till mid 2016)	FOI	Sweden					
Magnus Tormalm (from mid 2016)	FOI	Sweden					
Kai Richter	DLR	Germany					
Industrial Points of Contact							
Thomas Berens	Airbus Defence & Space	Germany					
Nicola Ceresola	Leonardo Company	Italy					
Michel Mallet	Dassault	France					
Didier Pagan	MBDA	France					
Luis P. Ruiz-Calavera	Airbus Defence & Space	Spain					
Chris Newbold	QinetiQ	United Kingdom					

Table 2 Membership of GoR AD in 2016

SBGO methods for aerodynamic design AD/AG-52:

Action Group Chairpersons: Dr. E. Andrés (INTA) and Dr. E. Iuliano (CIRA)

To give a clear statement about the possibilities and restrictions in usin SBGO methods. To facilitate their use in aeronautic industries Work Breakdown Structure Mean OF (only TAU and ZEN fine) "Best Practice" Guidelines ANII ATA Task 1.2 Surrogate models comparison Task 2. DPW shared parameterization 0.6366 0.6236 11290 8559'0 0.6338 0.7063 Task Task 2. DPW optimization results ONERA Mean OF (TAU, MSES, ZEN 3 levels) 8. * To validate the experience gained from T1 in designing industrial-relevant configurations Industrial-relevant 0.6243 0.6223 0,6208 0,6494 AG52 -----**Task 2 1**50 RAE 2822 baseline INTA/UAH CIRA-EGO comparison between surrogates, the geometry parameterization, the computational grids (unstructured and structured) and the CIRA-POD surface deformation algorithm are shared between all partners. UNIS In order to minimize the sources of discrepancies and allow a fair Basic configurations Work plan: The work in AG52 is divided into three tasks. Task 1 and 2 are test-case based and each contains two different s to highlight the od drawbacks of test cases. "Best-practice guidelines" are addressed in Task 3. benefits and drawbacks o different SBGO methods o make comparatively Task 1 Design points: DP1 M=0.734, Re=6.5x106, AoA=2.65°. DP2 M=0.754, Re=6.2x10⁶, AoA=2.65° Objetive: maximize C₄/C_D OPW Programme/Objectives the feasibility and possible contributions of SBGO methods in an early phase of the aerodynamic design, where the design space will be broadly analyzed to get Two test cases are defined in Task 1: MULTARY Project duration: 3 years (2013-2016) Design points: DP1: M=0.76, CL=0.5, Re=5x10⁶, DP2: M=0.78, CL=0.5, Re=5x10⁶, DP3: M=0.20 and CL^{max} (optima) >= C₁^{max} (original). Objetive: analyze 2 Minimize Co with constant CL . p TC 1.1 RAE2822 airfoil TC 1.2 DPW-W1 wing the optimum solution objectives: -Main z validation strategies, proper error metrics for comparison, efficient DoE techniques for optimal selection of training points towards validation error mitigation, reduction of the Partners: Research, academic organizations and industries: INTA, CIRA, AIRBUS-Military, Brno University of Technology, FOI, ONERA, SARB, University of Alcata and University of evaluations even for a small number of design variables. As each evaluation requires method unfeasible, in terms of putational cost. Therefore, there has Main work focused on the assessment of different surrogate modeling techniques for Specific challenges: Deal with the "curse of dimensionality", off-line and on-line model optimization performing a broad exploration of the design space, as they have the ability to work noisy objective functions without assumptions on continuity and with a high potential to find the optimum of complex global optimization involve a vast number of CFD complete analysis, this would make interest in surrogate modeling which promises to provide accurate solution of complex fast computation of the fitness function and evaluation of SBGO strategies for the surrogate accuracy at fixed computational budget, and Aerodynamic applications: Aerodynamic shape optimization problems in an early guidelines for the methods (SBGO) can meet the requirement problems with reduced computational efforts. shape design of the selected configurations. improvement of computational cost. Therefore, industrial use of SBGO methods global Background "Best practice" problems. However, variable fidelity models a raising Surrogate-based space, sufficiently methods

been

the

the

5

with

f

Assessment of SBGO methods investigated by

GARTEUR

- for the AG members in terms of their respective application to the aerodynamic shape design, by means of cross comparisons of solutions. disadvantages Partial reports delivered: and advantages
 - PR01: RAE2822 definition and common geometry parameterization
- PR02: DPW-W1 definition and common
- geometry parameterization PR03: Strategy for surrogate validation in

.

- aerodynamic shape optimization PR04: CFD cross-analysis
- Final AG52 report (to be delivered) PR05: Summary of task 1 results
- This group has finished. Main activities are Current Status:
 - summarized here:

.

- surface mesh deformation) for all TCs of Task1 Common data (parameterization, grids and were made available for surrogate model validation and optimization comparison:
 - Geometry parameterization for all the defined Common meshes for all the test cases .
 - test cases
- Surface deformation tool and volume mesh
 - deformation tool executable
 NURBS parameterization parser
- A website has been created for dissemination Tutorials for the common tools
 - A CFD cross-analysis to identify the error www.ag52.blogspot.com
- sources of using different CFD solvers was performed.

design

stage.

- Results on task 1 (surrogate validation and rae2822 optimization) have been provided
- Results on task 2 (opt of the dpw) have been provided by CIRA, AIRBUS and INTA. Participation and organization of Special Sessions at EUROGEN 2013, ECCOMAS
- 2014, EUROGEN 2015 and ECCOMAS 2016. Organization of the EUROGEN 2017 in progress (eurogen2017.etsiae.upm.es/)



X

Surrey.













AD/AG-53: Receptivity and Transition Prediction: Effects of surface irregularity and inflow perturbations Action Group Chairman: Ardeshir Hanifi, KTH Group of Responsables: Aerodynamics

Background

accurately model/compute it belong to key issues for a reliable transition roughness or other sources of forcing like free-stream turbulence or the disturbances. The process of birth of disturbances inside a boundary layer is called receptivity. Disturbances can be generated by surface The transition process of boundary layers is mainly characterised by three stages. These are generation, growth and breakdown of prediction. It is noteworthy that commonly used transition prediction acoustic field. Understanding the receptivity process and ability to methods lack any information about the receptivity.

Programme

Objectives of AD/AG-53

three-dimensional flows and efficiency of transition control methods. The surface irregularities and perturbations in incoming flow on transition in Main objective of the proposed activities is to understand the effects of activities cover both experimental and numerical investigations.

Approach

The activities are grouped under three topics: Acoustic receptivity in 3D boundary-layer flows Receptivity to free-stream perturbations

Experiments on effects of free-stream perturbations using the ONERA D profile. Experimental and numerical work concentrated on effects of steps and gaps. The intention is to use a similar configuration as that used in Bippes' experiments. Numerical investigations of acoustic receptivity in 3D boundary layers. Comparison of direct numerical simulations with simpler methods like linearized Navier-Stokes computations and adjoint methods.

Partners: KTH, FOI, CIRA, ONERA, DLR, Imperial College, Airbus, Airbus Group Innovations

Project duration: September 2013 – December 2016

The Outcomes

Understanding of capability of existing prediction methods through comparison with experimental and DNS data, and improvement of these computations. Results/benefits

Main achievements

investigate the effects of freestream turbulence on laminar-turbulent transition on a wing. A change in the instability characteristics is Detailed wind tunnel tests have been performed at ONERA to observed when freestream turbulence is increased.


investigated, including instability of the flow behind bumps and gaps (ring-wing experiment case).

The ring wing experiments (ALFET project) has been conducted by AGI. A range of gaps with realistic filler depths has been studied and shows, somewhat contrary to expectations, that for a filled gap on a the effect of laminar-turbulent transition was assessed. The results forward movement in transition for gaps as shallow as D/L=0.02. natural laminar flow wing at cruise conditions, there is a marked

KTH have completed highly accurate simulations of the leading-edge acoustic receptivity, showing pervious results overestimating the simulations of the interaction of acoustic waves with roughnessreceptivity coefficient. KTH has also performed direct numerical induced crossflow vortices, corresponding to the experiments performed within the RODTRAC project.

backward-facing steps. Further, in order to experimentally investigate linear stability analysis of boundary-layer flows past forward- and DLR has improved its in-house numerical tools (NoLoT code) for the stability of three-dimensional flows, DLR has designed and performed a set of wind tunnel experiments

CIRA has further developed its acoustic receptivity tools based on the adjoint methods and investigated an empirical transition prediction method, which is based on the solution of a transport equation for some local flow parameters



GROUP FOR AERONAUTICAL RESEARCH AND TECHNOLOGY IN EUROPE FRANCE GEMMANY ITALY THE NETHERLANDS SPAIN SWERPAN INITER KIMPANAU * -GARTEUR

RANS-LES Coupling in Hybrid RANS-LES and Embedded LES AD/AG-54: RaLESin

Action Group Chairman: Dr Shia-Hui Peng (FOI)

Background

the computational efficiency of RANS (Reynolds-Averaged Navier-Stokes) and the problems with massive flow separation and computational accuracy of LES (Large Eddy extensive vortex motions, benefitting from Simulation). Its development has been greatly facilitated by industrial needs in Hybrid RANS-LES modelling aims at particular, for unsteady aerodynamic turbulence-resolving simulations, in aeronautic applications.

applied to a wide range of turbulent flows. In methods, as well as to applications of hybrid RANS-LES models in numerical analysis of drawback has also been revealed for furthe Over nearly two decades since the earliest DES (detached Eddy Simulation) model by and other previous work, its weakness and dedicated to improved hybrid RANS-LES proved a powerful methodology in these alternative hybrid RANS-LES modelling typically, unsteady aerodynamics, flow& EU framework program, a series of noticeable collaborative work has been control and aero-acoustics. While hybrid RANS-LES modelling has been numerous flow problems in relation to, previous work, being validated in and approaches have been developed in Spalart and co-workers, a number of improvement load the

AG54 has been established after EG69 and RANS-LES coupling methods towards novel AG49, which has explored the capabilities of a number of existing models in resolving underlying physics of typical aerodynamic the work has been set up on the basis of flows. AG54 focuses further on effective and improved hybrid modelling and embedded LES modelling.

(formerly EADS-IW), CIRA, DLR, FOI (AG Chair), INTA, NLR, ONERA (AG vice-Chair), Saab, TUM, UniMan, ZUAS Partners: Airbus-F, Airbus-Innovations

Programme/Objectives

Main objectives: By means of comprehensive and trans-national collaborative effort, to explore and further to develop RANS-LES coupling methods in the context of embedded LES (ELES) and hybrid RANS-LES modelling and, consequently, to address the "grey-area" problem in association with the RANS and LES modes and their interaction so as to improve ELES and hybrid RANS-LES modelling for industrial applications.

Work program: The work in AG54 is divided into respectively, and an overall assessment of the three tasks. Task 1 and Task 2 deal with nonzonal and zonal hybrid RANS-LES methods, developed methods is conducted in Task 3.

Task 1: Non-zonal modelling methods

interface regulated by modelling (not prescribed), For models with the location of RANS-LES (Task Leader: NLR)

typically, for DES-type and other seamless hybrid Incoming BL with U = 50m/s and Reh = 40000 Initiated from two BLs of U₁ = 41.54 and U₂ = 22.40 m/s, respectively, with Re₈ = 2900 and **IC M1 Spatially developing mixing layer** 1200. Focus on modelling/resolving initial IC 01 Backward-facing step flow methods. Two TCs are defined instabilities of the mixing layer.

Focus on modelling/resolving the free shear layer detached from the step (h = step height).

Task 2: Zonal modelling methods (Task Leader: UniMan)

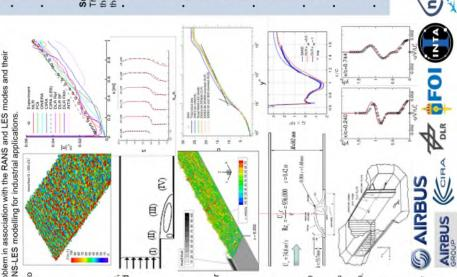
interface prescribed, Including embedded LES. For models with the location of RANS-LES Two TCs are defined.

Focus on turbulence-resolving capabilities on the TC M2 Spatially developing boundary layer Inflow defined with U = 70m/s and Re₆ = 3040. attached BL after the RANS-LES interface.

capabilities on the flow separation over the hump. Incoming BL has U = 34.6m/s, Re_c = 936000 (c = hump length). Focus on the turbulence-resolving TC O2 NASA hump flow

Task Leader; Airbus-Innovations (EADS-IW)) Task 3: Modelling assessment

Re = 2.4x10^e/meter and M = 0.2. Examination of modelling capabilities for a complex flow case. Evaluation and assessment of the methods developed in Tasks 1 and 2 with one TC. TC M3 Co-flow of BL and wake



- Further evaluation of existing hybrid RANS-
- LES methods of zonal and non-zonal modelling in computations of test cases.
 - Improved modelling formulation to enhance
 - turbulence-resolving capabilities with special focus on "grey-area" mitigation.
- modelling in computations of different test Assessment and verification of improved cases by means of cross comparisons.

Summary:

then, AG54 has had three progress meetings with Evaluation of existing baseline hybrid RANSthe following results reported by AG members. The project kick-off took place in 2014. Since

- LES models in TC computations, including SST- & SA-IDDES, HYB0, HYB1, X-LES, ZDES, 2-eq. based hybrid zonal model, 2-
- velocity method, WMLES, LES, RSM-based For non-zonal hybrid RANS-LES modelling. hybrid model and other variants.
- improvement has been progressing on, among others, using stochastic backscatter model plus gradient-based energy backscatter, vorticitybased length scale and other verified hybrid temporal and spatial correlation, velocitylength scale.
 - modelling, methods of generating synthetic For ELES and zonal hybrid RANS-LES
- turbulence has been examined, among others the synthetic eddy method (SEM) and its improved variant (e.g., DFSEM).
- Progress of AG work has been made in line experimental data have been collected for All test cases have been well defined and modelling validation and verification.
- The 1st and 2nd progress meetings were held in Oct. 2014, Oct. 2015 & Nov. 2016, respectively with the plan. Computations of TCs have been progressed well with relevant results reported and in preliminary cross plotting.

5.2 Group of Responsables – Aviation Security (AS)



The Group of Responsables on Aviation Security was created during the GARTEUR Council meeting in March 2014. This GoR is composed of specialists from research establishments and industry who have identified relevant topics to be studied in the aviation security area. GoR AS pursues research in aviation security dealing with both military and civil R&T.

The research fields are:

- Cybersecurity in aviation;
- Chemical, Biological and Explosive (CBE) detection;
- Dazzling; and
- Malevolent use of RPAS.

Four research themes have been identified and four corresponding exploratory groups are under consideration:

- AS/EG-1 (Cybersecurity): Towards an Information Security Management System for the aviation sector;
- AS/EG-2 (CBE): Enhancing airport security against CBE threats;
- AS/EG-3 (Dazzling): Detection of threatening laser radiation on aircrafts or helicopters for future protection of pilots;
- AS/EG-4 (RPAS): Analysis of new threats posed by malevolent use of Unmanned Aerial Systems (UAS) and/or Remote Piloted Aircraft Systems (RPAS). Threat mapping.



GoR activities

The main activity in 2016 was engaging with industry to identify their priorities in these domains, the analysis of other similar initiatives in aviation security, and the definition of a shared approach. A preparatory meeting was held by WebEx in February 2016, enabling the list of participating industries and the approach to be finalised. The GoR has presented its work both to EASA and Eurocontrol, and various GoR members are also involved in ACARE working group 4 (safety and security), enabling the GoR to fit in around existing initiatives and avoid duplication of effort.

Industrial partners who have expressed interest in the GoR include:

- GE aviation
- Airbus Group
- Airbus Defence and Space
- CS
- Selex ES Finmeccanica
- Rhode Schwarz
- BAE systems
- Gifas

A one-day meeting was organized on April 21st 2016 at ONERA in Toulouse to present the GoR and discuss potential collaborations. The meeting focussed on the following topics:

- GARTEUR and AS GoR;
- Cybersecurity;
- Malevolent use of RPAS;
- Industrial interests and activities; and
- Discussion and planned actions.

The presentation on cybersecurity was given by René Wiegers and Angela Vozella.

Security, and specifically cybersecurity, is spread over different domains and it is necessary to capitalize on existing knowledge and experience. Though cybersecurity is a large domain, there are specificities for aviation: certification brings specific constraints; aircraft are specific entities where a pilot is in charge; the international nature of aviation (which can be an issue with respect to IT rules). The GoR should address these specificities.

Assessing risk: avionics has a history of closed systems; the current move to openness is not accompanied by a sufficient awareness of security issues. A first necessary step is thus a total risk assessment of the aviation system life cycle and its different, potentially conflicting, challenges e.g. safety, security, performance, competitiveness. A potential difficulty is that companies are very protective about security issues, and it may be difficult to share information. The right starting point is to share needs, vision, and methodologies. However, security, like safety, represents a European priority and there are benefits and opportunities in cooperation also at precompetitive level (such as for example the UK avionics industry working group). There is also a need to share an acceptable level of the likelihood of threats (as is done for safety).

Contribution to SRIA: the update of SRIA represents a chance for GARTEUR to contribute, validating and complementing the issues raised in ACARE working group 4. The existing links and interrelations among people involved in the different groups within aviation security will avoid duplication of effort and enable a more efficient process.

The following provides a summary of industrial interests and activities collected during the meeting:

Finmeccanica

- GAMMA (SESAR) initiative in cybersecurity
- Participation in the European cybersecurity PPP platform
- ATP platform on safety and security in definition (not only aviation)

CS BOREADES project: civilian drone neutraliser system for critical infrastructures -Topics of interest:

- security supervision on board and on ground
- Communication security ground/board (post-quantic, long term, new generation of cryptography)
- Security standards (exchange format, cyber joint common exchange picture)

BAE Systems:

- Risk assessment
- Security assurance
- Security management systems
- · Maintaining security over life of the aircraft

Airbus Group:

GARTEUR-

- CBE detection for on-board security
- Dazzling
- MalURPAS: future threats (not only current threats)
- Cybersecurity: main upcoming revolution is SWIM (SESAR). Long term perspective is necessary too.

Rohde Schwarz:

- Military and civil (secure communications air traffic control)
- ICONAV project (with DLR)
- A/G communication systems
- Member of Eurocontrol Security sub-group, will ask for permission to disseminate information and make the link between the two groups

Presentation on MalURPAS (Francisco Munoz Sanz): National directives have been published (Italy in September 2015 for example), they should be taken into account by the GoR. Large scope but the GoR should focus on more specific topics:

- Control link
- Future threats: swarm of UAVs, UAVs with auto navigation system
- Increase the ability of RPAS to be safer (sensing capabilities, visual detection technologies)
- Coordinate with FM GoR to profit from GARTEUR multidisciplinary aspect

Main results concern:

- Agreement on the need to target critical aviation assets, and more specifically aircraft security
- Vulnerability of aircraft against small UAVs (2-10kg).
- Specific issues around engines

Need for risk assessment to properly characterize the specific risks for RPAS (security or safety) and the related scenarios.

Detailed conclusions & decisions for 2017

A global picture of all aspects of aviation security in Europe (including the relevant spective expertise domain) is required in order to set up processes for cooperative working avoiding, duplication, and allowing effectiveness and efficiency.

In this context, the proposed themes, integrated with the interests expressed by the industries involved, should be aligned with the updated SRIA. Specific actions:

SRIA update:

AS GoR will contribute to the SRIA update. Angela Vozella will distribute the current SRIA draft and transfer Garteur AS considerations to WG4.

Cybersecurity: an EG could be launched on risk assessment. René Wiegers will explore this possibility. The objective of this EG would be to see if we could have enough information to define an AG on this topic.

MalURPAS: NLR and CIRA to define a point of contact. ONERA to involve people from the ANGELAS project. Think about defining an EG on vulnerability of aircraft against small UAVs (2-10kg).

Airport security not very present at European level now, Alberto Bianchi (Finmeccanica) will prepare a discussion on this subject for the next meeting.

In June 2016, GARTEUR organized a road-mapping meeting to position GARTEUR work with respect to ACARE SRIA and to define road-maps for each GoR. Concerning AS GOR the road-maps for each of the previous themes include:

Cybersecurity - Towards an information management system for aviation

- Identification of cyber vulnerability for all critical aviation assets
- Identification and development of mitigation actions for cyber attacks
- Integration and continuous risk data collection and analysis

CBE - enhancing airport security against CBE threats

• Verification and evaluation of protection performance for security

Malevolent use of RPAS

- Characterization of threats and possible impact
- Study of the effect of small drone impact on aircraft

During council meeting 61 the GoR was requested to provide more details of specific low TRL research with collaborative potential that could be carried out.

Angela Vozella participated in a consultation by EG to identify research priorities supporting the themes proposed by the GoR.

As well as aligning the GoR with the updated SRIA, some GoR members participated in a further working group launched within EREA (Association of European Research Establishments in Aeronautics), *EREA Security for Aviation Working group* (ES4AWG), to identify common security research priorities. This enables the issues to be worked on in both groups (GARTEUR and ES4AWG) to be harmonised.

AS/EG-1 Cybersecurity - Towards an Information Security Management System for the aviation sector AS/EG-2 CBE - Enhancing airport security against CBE threat AS/EG-3 Dazzling - Detection of threatening laser radiation on aircraft or helicopters for future protection of pilots AS/EG-4 Malevolent use of RPAS - Analysis of new threats posed by malevolent use of Unmanned Aerial Systems (UAS) and/or Remote Piloted Aircraft Systems (RPAS)	No	Theme	Торіс	2012 20		2013	2014	2015	2016	2017	
AS/EG-2 CBE threat AS/EG-3 Dazzling - Detection of threatening laser radiation on aircraft or helicopters for future protection of pilots AS/EG-4 Malevolent use of RPAS - Analysis of new threats posed by malevolent use of Unmanned Aerial Systems (UAS) and/or Remote Piloted Aircraft Systems (RPAS)	AS/EG-1	Cybersecurity	5								
AS/EG-3 Dazzling aircraft or helicopters for future protection of pilots AS/EG-4 Malevolent use of RPAS - Analysis of new threats posed by malevolent use of Unmanned Aerial Systems (UAS) and/or Remote Piloted Aircraft Systems (RPAS)	AS/EG-2	СВЕ	5 1 5 5								
AS/EG-4 Malevolent use of RPAS use of Unmanned Aerial Systems (UAS) and/or Remote Piloted Aircraft Systems (RPAS)	AS/EG-3	Dazzling	aircraft or helicopters for future protection of								
in our mapping	AS/EG-4	Malevolent use of RPAS	use of Unmanned Aerial Systems (UAS) and/or								

6 years rolling Plan for AS/EGs

Active Closed Extended Inactive



In 2017 the first meeting will take place in July.

Virginie Wiels Chairman (2014-2016) Group of Responsables Aviation Security



Chairmanship

Virginie Wiels has been chair for two years, but the current vice-chair Ingmar Ehrenpfordt has informed the GoR that she would not be able to take over the chairmanship due to a disengagement from DLR.

For 2017 the chairman role has been assigned to CIRA (Angela Vozella).

GoR membership 2016

Chairman			
Ms Virginie Wiels	ONERA	France	Virginie.Wiels@onera.fr
Vice-Chairman			
Mr. Ingmar Ehrenpfordt	DLR	Germany	Ingmar.Ehrenpfordt@dlr.de
Members			
Mr. Bernd Eberle	Fraunhofer	Germany	Bernd.Eberle@iosb.fraunhofer.de
Mr. Anders Eriksson	FOI	Sweden	e.Anders.Eriksson@foi.se
Mr. Francisco Munoz Sanz	INTA	Spain	mugnozsf@inta.es
Ms. Angela Vozella	CIRA	Italy	A.Vozella@cira.it
Mr. René Wiegers	NLR	Netherlands	Rene.Wiegers@nlr.nl

Table 3 Membership of GoR AS in 2016

5.3 Group of Responsables – Flight Mechanics, Systems and Integration (FM)



The Group of Responsables for Flight Mechanics, Systems and Integration is active in the field of flight systems technology in general.

The GoR-FM is responsible for all research and development subjects concerning a chain starting from the air vehicles and their flight mechanics, concerning embedded sensors, actuators, systems and information technology, cockpits, ground control and human integration issues, with reference to automation for both inhabited and uninhabited aircraft, including, but not limited to:

- Aircraft multidisciplinary design aspects;
- Flight performance, stability, control and guidance;
- Aircraft navigation and mission management;
- Air traffic management and control;
- Integration of remotely piloted systems in the air spaces;
- Safety critical avionics functions and embedded systems; and
- Scientific and technical expertise for air systems certification and regulatory aspects.

GoR-FM is not active in the rotary wing domain where the GARTEUR Helicopter GoR is.

GOR activities

In 2016, activities were limited. As identified already in 2015, budget reductions have prevented new ideas from growing and Exploratory Groups from transitioning to Action Groups. The GoR management activity was also reduced due to changes at NLR.

Two Exploratory Groups were identified in 2015, but are not yet active:

- FM/EG-28 "Non-linear flexible civil aircraft control methods evaluation benchmark";
- FM/EG-29 "Trajectory V&V Methods: formal, automatic control and geometric methods".

FM/EG-28, has been scheduled to start after several changes in participation and limited budget of interested parties.

FM/EG-29 showed progress but has not yet finalized a starting paper.

New topics were discussed at the GoR meeting and pilot papers identified on several topics, Electric RPAS, Smart RPAS swarms and Upset Condition Detection as well as RPAS as validation flight test platform.

As in 2015, there were no Action Groups active.

Management issues

The GoR met only once during 2016. The EGs were discussed and new topics identified. At the meeting industry and research organizations were present but since only one meeting was held the yearly participation was limited.

Future plans

During 2017 the GoR will continue efforts to establish new EGs and transition EGs into AGs. Changes at NLR resulted in an untimely departure of the previous GoR chair and the change in chair delayed the postponed GoR activities which will be taken up in the second half of 2017.

Managed and foreseen GOR activities

The following meeting was held during 2016:

• 105th GoR(FM) meeting at NLR, Amsterdam, The Netherlands, 5 April 2016;

Eight national representatives and IPOCs attended the meetings during 2016. The estimated effort associated with these activities amounts to 1/2 man-month (10 mandays) in total and the associated travel and subsistence costs are roughly 5 k€.

The following meetings are planned for 2017:

• 106th GoR(FM) meeting TBD.

Martin Hagström: Chairman (March 2017 - March 2019) Group of Responsables Flight Mechanics, Systems and Integration



GoR membership

2016 membership of the Group of Responsables Flight Mechanics, Systems and Integration

Chairman							
Mr. Rob Ruigrok	NLR	The Netherlands	ruigrok@nlr.nl				
Vice-Chairman							
Mr. Martin Hagström	FOI	Sweden	martin.hagstrom@foi.se				
Members							
Mr. Leopoldo Verde	CIRA	Italy	I.verde@cira.it				
Mr. Philippe Mouyon	ONERA	France	philippe.mouyon@onera.fr				
TBD	INTA	Spain					
Mr. Emmanuel Cortet	Airbus	France	Emmanuel.CORTET@airbus.com				
Mr. Bernd Korn	DLR	Germany	Bernd.Korn@dlr.de				
Industrial Points of Co	ontact						
Mr. Laurent Goerig	Dassault	France	laurent.goerig@dassault- aviation.com				
Mr. Francisco Asensio	Airbus Military	Spain	Francisco.Asensio@military.airbus. com				
Mr. Martin Hanel	Cassidian	Germany	Martin.Hanel@cassidian.com				
TBD	SAAB	Sweden					

Table 4 Membership of GoR FM in 2016

Status of action groups and exploratory groups

Action Groups (AG) - None.

Exploratory Groups (EG) - Two Exploratory Groups have continued to be in discussion in 2016:

- FM/EG-28 "Non-linear flexible civil aircraft control methods evaluation benchmark";
- FM/EG-29 "Trajectory V&V Methods: formal, automatic control and geometric methods".

Within FM/EG-28, which was defined and started in 2013, there were difficulties and changes in participation and limited budget of interested parties. It has been rescheduled to start.



FM/EG-29 showed some progress in 2016.

Future topics

Pilot paper discussed and proposed: Electric RPAS, Smart RPAS swarms and Upset Condition Detection, Prevention and Mitigation (depending on outcome of Future Sky Proposal), RPAS as validation flight test platform and Verifyable adaptive robust control.

Action group reports

No FM Action Groups were active in 2016.

5.4 Group of Responsables – Helicopters (HC)



GARTEUR

The GoR-HC supports the advancement of civil and defence related rotorcraft technology in European research establishments, universities and industries through collaborative research activities, and through identification of future projects for collaborative research.

The GoR-HC initiates, organises and monitors basic and applied, computational and experimental multidisciplinary research in the context of rotorcraft vehicles (helicopters and VTOL aircrafts, such as tilt rotors or compounds) and systems technology.

The field for exploration, analysis and defining requirements is wide. It covers knowledge of basic phenomena of the whole rotorcraft platform in order to:

- Decrease costs (development and operation) through Virtual Engineering using numerical tools based on low-order (analytical, BEM) to low-order (CFD) methods, validated with relevant tests campaigns
- Increase operational efficiency (improve speed, range, payload, all weather capability, highly efficient engines)
- Increase security, safety
 - Security studies, UAVs, advanced technologies for surveillance, rescue and recovery
 - Flight mechanics, flight procedures, human factors, new commands and control technologies
 - o Increase crashworthiness, ballistic protection
- Integrate rotorcraft better into the traffic (ATM, external noise, flight procedures, requirements/regulations)
- Tackle environmental issues:
 - o Greening, pollution
 - Noise (external, internal)
- Progress in pioneering: breakthrough capabilities

Technical disciplines include, but are not limited to: aerodynamics; aero elasticity including stability, structural dynamics and vibration; flight mechanics; control and handling qualities; vehicle design synthesis and optimisation; crew station and human factors; internal and external acoustics and environmental impact; flight testing and simulation techniques; and facilities for ground-based testing and simulation specific to rotorcraft.

A characteristic of helicopter and tilt rotor matters is the need for a multidisciplinary approach due to the high level of interaction between the various technical disciplines for tackling the various issues for rotorcraft improvement.





Figure 2 Illustrations of the Groups of Responsables Helicopters

List of Action Groups being monitored by GoR-HC

- HC/AG-19 "Methods for Improvement of Structural Dynamic Finite Element Models Using In-Flight Test Data" was started in May 2010 with a three year duration. This AG was extended up to the end of 2016, and the final report was issued in February 2017.
- HC/AG-20 "Cabin internal noise: simulation methods and experimental methods for new solutions for internal noise reduction" started in October 2012. The activities in 2016 were focused on the dissemination of the results, and the final report was issued in January 2017.
- HC/AG-21 "Rotorcraft Simulation Fidelity Assessment. Predicted and Perceived Measures of Fidelity" was launched in April 2013. The main goal of the project is the development of new simulation assessment criteria for both open loop predictive fidelity and closed-loop perceived fidelity. Final simulation trials were done in 2016.
- HC/AG-22 "Forces on Obstacles in Rotor Wake" was launched in November 2014. The objective is to investigate, both numerically and experimentally, the interactional process between a helicopter rotor wake and the surrounding obstacles and the evaluation of the forces acting on these

obstacles. Most of the experimental activities were completed in 2016 and the numerical simulations have been continued. It is expected that HC/AG-22 will close as scheduled at the end of 2017.

- HC/AG-23 "Wind turbine wake and helicopter operations" was launched in November 2014. The objectives are the analysis of the behaviour of helicopters in a wind turbine wake, the identification of the safety hazards and the definition of measures to mitigate identified safety issues. The University of Glasgow has joined this AG due to the movement of one of the AG members, Professor G Barakos, to that University. A 15-month extension up to the end of 2018 was asked during the C62 Council meeting to complete the activities and propose several publications.
- HC/AG-24 "Helicopter Fuselage Scattering Effects for Exterior/Interior Noise Reduction" was launched in January 2015, with an initial plan to run for two years with an option to run for a third year. The extension to a three year duration was decided in the March 2016 Council. The main objective is to examine rotor noise propagation in the presence of a fuselage. The activity will establish an experimental acoustic database and prediction design tools for main and tail rotor noise in the influence of a fuselage (2016 activities) and will also include main/tail rotor interactions (ongoing). The last test campaign is planned for September/October 2017.

List of Exploratory Groups

HC/EG-29 "Intelligent Lifeing & HUMS" was launched in 2011, and started in April 2013. The exploratory group has not produced its report in 2016 and is expected to conclude its activities in 2017.

List of New Topics

The following topics are being considered for future Exploratory Groups, together with general safety-related problems. The Clean Sky JTI Green Rotorcraft ITD is gathering the environmental issues. So, the next issues to be explored by GoR-HC should not be linked to environmental topics but should be oriented towards safety and comfort topics in order to extend the use of helicopters. Furthermore, the assessment and validation of numerical methods for the analysis of new compound rotorcraft configurations is considered a valuable topic for future activities (also with respect to the Clean Sky 2 Fast Rotorcraft IADP Programme activities). In this regard, there is a number of experimental aerodynamic databases, developed in past EU funded projects that should be further exploited.

Topics that are under consideration include:

GARTEUR

- Safety (Crash, Hums, Crew Workload, all weather operations)
- External noise (noise annoyance generated by helicopters and its impact on population, noise perception)
- Internal noise (Transmission Loss of fuselages submitted to Turbulent Boundary Layer)
- Low order models for new rotorcraft configurations to examine aerodynamic/rotor interactions
- Man-machine interface requirements for cockpit operations

Table of GoR HC membership

Membership of the Group of Responsables Helicopters (2016):

Chairman			
Mark White	Uni. of Liverpool	United Kingdom	mdw@liverpool.ac.uk
Vice-Chairm	nan		
Philippe Beaumier	ONERA	France	beaumier@onera.fr
Members			
Odile Parnet	Airbus Helicopters	France	odile.parnet@airbus.com
Antonio Antifora	Leonardo	Italy	antonio.antifora@leonardocompagny.com
Philipp Krämer	Airbus Helicopters	Germany	Philipp.Kraemer@airbus.com
Klausdieter Pahlke	DLR	Germany	klausdieter.pahlke@dlr.de
Joost Hakkaart	NLR	The Netherlands	Joost.hakkaart@nlr.nl
Lorenzo Notarnicola	CIRA	Italy	I.notarnicola@cira.it
Observer			
Richard Markiewicz	Dstl	United Kingdom	rhmarkiewicz@mail.dstl.gov.uk

Table 5 Membership of GoR HC in 2016

6

HC/AG-19: Improvement of Structural Dynamic FEM using In-flight Test Data GROUP FOR AERONAUTICAL RESEARCH AND TECHNOLOGY IN EUROPE * SPAIN ARTEWR

Action Group Chairman: Hans van Tongeren (Hans.van.Tongeren@nlr.nl)

nterest of the research

10 AG-19 investigates methods to improve the 10 structural dynamic representation helicopter fuselage.

Background

life costs. Operators are demanding smooth ride vehicles as a discriminator of vehicle quality, which requires dose attention to the The issue of vibration in helicopters is of major concern to operators in terms of the maintenance burden and the impact on whole vehicle dynamics. Good mathematical models are the starting point for low vibration vehicles. The ability to faithfully simulate and optimize vehicle helicopter. However, there are many issues affecting the creation of an accurate model and it is clear that much research is needed to further that understanding. modifications, vehicle updates, the addition of stores and equipment is the key to producing a low vibration response, structural

A recent GARTEUR Action Group, HC/AG-14, concluded that helicopter dynamic models are still deficient in their capability to predict airframe wibration. The AG looked at the methods for improving the model correlation with modal test data along with the suitability of existing shake test methods.

structure. How significant are these effects? How can uncertainties be handled in the Among others, the following recommendations · Study effects of configuration changes in the were made for continued research:

context of an FE model. What is the influence

and . The helicopter structure tested in HC/AG-14 gyroscopic effects from the rotor systems. Could in-flight measurements be made? What was suspended in the laboratory. However, this is not the operational environment where there Inertia mass. very significant are the benefits? of flight loads. are

Other recommendations with respect to ground vibration testing are considered in the closely related GARTEUR Action Group HC/AG-18.

K (I

Programme/Objectives

Objectives The main purpose of this AG is to explore methods and procedures for improving finite element models the dynamic characteristics of the helicopter structural design. It is therefore of great importance to all participants that the procedure of validating and updating helicopter finite element models with such in-flight data is robust, rigorous and effective in through the use of in-flight dynamic data. For the foreseeable future it is expected that validated finite element models will be the major tool for improving in-flight data is robust, rigorous and effective delivering the best finite element model

disadvantages of the approaches should be given and possible future developments of the procedures for localizing the areas of the models causing the discrepancies and for impriving the updating process presented. The members will present developments of methods for the prediction of the effect of configuration changes on FRF behaviour. These can be based on a finite element model. Advantages and disadvantages of the approaches should be given members will present further developments of nods used to update the finite element model whether automated, manual or both. Advantages and and possible future developments of the procedures presented. The mem methods

flight tests where effects of aerodynamic and rolating machinery affect the vehicle response. The objective is to extract modal parameters from in-flight measured data. Advantages and dispatvantages of the approaches should be given and possible future Finally the group shall assess the methodology with respect to evaluating vibration measurements from developments of the procedures presented.

Traditional analysis versus OMA analysis





































NLR

GARTEUR Responsable: JoostHakkaart N





THE NETHERLANDS

all successive

sampleted bury spen

data

NUC AND

neucopter was used to update the complete helicopter model. The flight test data will be used to

helicopter at it disposal. Flighttests have been conducted with this helicopter. A finite element model

conducted. The advantage of this helicopter is that it is available for additional ground vibration and flight

tests.

is available. Ground vibration tests have been

engineering of "La Sapienza" University has a model

The department of mechanical and aerospace

urther improve this model

related FE models. For the attack helicopter, model mass and construction of the complete helicopter model is finished. The GVT on a Dutch Attack

Dutch Attack

So far, available experimental flight test data for validation purposes has been analyzed to update the

helicopter was conducted by Agusta Westland Ltd (with NLR assistance) on 5-7 March 2012.

A flight test programme on an attack helicopter resulted in vibration response measurements on the stub wings for a wide range of manoeuvres and store configurations. A Full Aircraft GVT on RNLAF attack

Three sources of flight test data are available to the

Available flight test data

action group:

SPAIN

and and

SWEDEN

Members of the HC/AG-19 group are:	5-19 group are:
Nima Ameri	Bristol University
Giuliano Cappotelli	Sapienza University
Johnathan Cooper	Bristol University
	previously Liverpool U
David Ewins	Bristol University
Cristinel Mares	Brunell University
Bart Peeters	TWS

data set is based on LMS flight test

The third data set is bas data for Polish Helicopter

Siuliano Cappotelli	Sapienza University Rome
Johnathan Cooper	Bristol University
	previously Liverpool University
David Ewins	Bristol University
Cristinel Mares	Brunell University
Bart Peeters	LMS
Hans van Tongeren	NLR
Frevor Walton	Agusta Westland Ltd

UNITED KINGDOM

will be used to predict in flight vibration responses of existing and new store compurations. This may reduce the amount of flight testing required to validate new store configurations. This is beneficial to both operations and manufactures. This could involve coupling the structure model to simulation models that predict the main and tail rotor hub excitation levels.

various

review of

The project should result in a

Results

flying helicopter dominate the response signals and

obscure the structural responses related to structural vibration modes. The methods should separate the rotating component contributions from the structural vibration content. The updated finite element models

methods to process acceleration (or other) time signals. Sine inputs from rotating components in the



methods for new solutions for internal noise reduction HC/AG-20: Simulation methods and experimental Action Group Chairman: Frank Simon (frank.simon@onera.fr)

nterest of the research

AG-20 investigates methods to reduce the cabin noise of a helicopter.

Background

Since several years, aeronautical industries have wished to improve internal accustic comfort. It is particularly true within the cabin of a helicopter disturbing sources that contribute to interior noise. main and tail rotors, engines, main gearbox (tonal noise) and aerodynamic turbulence (broadband where the passenger is in very close proximity to noise).

subjected to high static force and must just assure a sufficient stiffness not to be damaged during the histopter life. Each material satisfies specific tests to be certified. behavior in high temperature with humidity... To use these components can Nevertheless, to reduce global mass, the trim panels in cabin are generally provided with a core in Nomex honeycomb and external layers in composite fibres. This light assembly is not worsen the internal acoustic comfort because their behaviour is essentially due to mass effect.

as well as classical vibration absorbers and pendulum absorbers) are still the main way to systems (active vibration and noise control) are not completely reliable or applicable (problems of robustness or time convergence of algorithms -often reduction in some area but increase outside It appears that conventional passive systems (trim panels, passive anti-resonance isolation systems control the acoustic of the cabin whereas active high added mass and electrical power – difficult identification of optimal locations for actuators and sensors).



Programme/Objectives

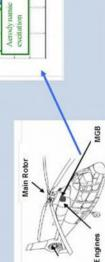
Objectives

absorption or the transmission loss), development of a with reaction model of the cabin (SEA coupled with FEM), human factors (subjective annoyance, speech intelligibility) brought of auanch the HC/AC20. HC/EG-28, about internal noise and associated passive acoustic solutions (soundproofing, e.g. 1cm-thick trim panels designed for optimizing the

- The HC/EG-28 conclusions listed the following needs: 1) to improve quality of absorption of materials with
- absorbing fillings or foam material tuned to control specific frequency bands requirements and simulate acoustic performances of treatments after integration in cabin to design composite trim panels with industrial

5

- to develop reliable vibro-acoustic "methodologies" to reproduce the interior noise levels in large frequency range by combined numerical models/ 3)
- to estimate mechanical power sources and contribution of vibration panels radiating in cabin (Structure-borne transmission of energy from experimental data 4
- gearbox and engines through helicopter frame to the trim panels) 2
- take into account "subjective or human to take into account "subjectiv annoyance" in specific frequencies
- to study influence of noise on the communication between pilot and crews (problem of speech ntelligibility) 6



Tail

Politecnico di Milano

ONERA

GARTEUR Responsable: Ph. Beaumier 0

MICROFLOWN


DLR NLR

A. Grosso N T. Haasse D R. Wijntjes N Gian Luca Ghirringhelli P

ONERA

Simon


LL.



The activities in the new HC/AG-20 constitute the conclusion of HC/EG-28 and explore the points 2 to 4: · applying different types of simulation methods to design and optimize composite trim panels according

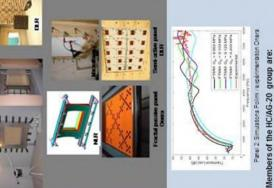
- to common acoustic cost functions, and to validate numerical approaches by tests in laboratory
- applying different types of experimental techniques to characterize composite trim panel acoustic radiating in both a standardized test set -up and a generic helicopter cabin.

experimental methods to separate correlated and uncorrelated acoustic sources in cabin. This identification is essential to reproduce internal noise from experimental database and also to apply sound source localization methods as beamforming or holography.



Results

anisotropic layers with various mechanical characteristics) and applies complementary passive and active concepts for composite trim panels. The AG results in a benchmark of the appropriateness configurations (multiple SUR. tools for complex 湯 to









Microflown Technologies

	Pre
IN EUROPE	UNITED KINGDOM
CHNOLOGY	SWEDEN
AND TEC	NIVAS
RESEARCH	ITALY THE NETHERLANDS
NAUTICAL	ITALY THE
JP FOR AERO	GERMANY
GROUP	FRANCE
6	I I I I I I I I I I I I I I I I I I I

HC/AG-21: Rotorcraft Simulation Fidelity Assessment: edicted And Perceived Measures Of Fidelity on Group Chairman: Mark White (mdw@liv.ac.uk)

Interest of the research

AG-21 aims at quantifying the perception of a of a rotorcraft simulator fidelity.

Background

The qualification of rotorcraft flight simulators is undertaken using the new framework detailed in "Certification Specifications for Helicopter Flight requirements, flight loop data matching tolerances (i.e. Quantification Test Guide) and some brief guidance material on the requirements for the final subjective assessment of a simulator in order for th to be qualified to a certain Level. Simulation Training Devices CS-FSTD(H). This document contains a number of component fidelity

simulator standards, namely the tolerances contained within JAF4STD H (predecessor to CS-FSTD(H)) have no supporting welfance for their definition and there is not a systematic a number of shortcomings in the current civil The work from a previous GARTEUR activity, HC/AG-12, "Validation Criteria for helicopter realtime simulation models", indicated that there were approach identified for overall fidelity assessment.

a future Action Group to examine critical aspects of simulator fidelity and fitness for purpose, e.g. the flight model tuning process, metrics and for the evaluation of overall fidelity of the integrated system of pilot and machine and is driver for the new GARTEUR activity in this area. fidelity. The GARTEUR work highlighted the need HC/EG-30, (Simulation Fidelity) examined the state of play of current research and industrial practice and recommended a focussed activity for olerances, integrating predicted and perceived

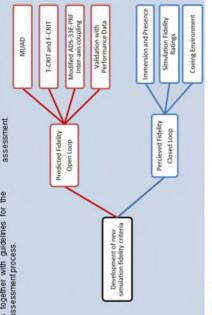


Programme/Objectives

Objectives


complex activity, requiring a large number of resources. In order to effectively address some of the challenges identified previously a work programme has been developed in order to enhance current simulator qualification standards. Helicopter simulation training device qualification is a key

rotorcraft simulation fidelity. This may subsequently result in the development of new criteria for fidelity assessment. This activity would require an The principal objective of the Action Group is to gain a better understanding of the various components that contribute to the definition and perception of examination of the influence of the flight loop tolerances on predicted fidelity assessment together with an investigation of the role of simulator cueing on subjective or perceived fidelity assessment. The research outcomes will be in the form of new metrics which would define rotorcraft simulation fidelity boundaries together with guidelines for the subjective fidelity assessment process.



Results

has been used to demonstrate that simulator fidelity motion cueling requirements are not only lask based, but are also dependent on the handling qualities of the aircraft being flown. Immersion questionnaires have been developed to subjectively assess the fidelity experienced by users are currently being used in simulation fidelity trials. Flight simulator tests have shown that the Simulation Fidelity Rating (SFR) Scale is a useful tool for measuring fidelity in the absence of objective tests. It



Specific areas of interest for helicopter flight simulation device fidelity include: 1.An investigation of validation techniques for the definition of predicted fright loop fidelity 2.Definition of new criteria for predicted fidelity assessment 3.Definition of new rotorcraft flight test manoeuvres to be used during the subjective evaluation of a simulator

pilot-in the-loop simulations at partners' own facilities. Perceived Fidelity assessment using ground-based Predicted Fidelity assessment using off-line flight models with a range of standard control inputs

The work programme has two strands:

Handling Qualities and Simulator Fidelity Ratings awarded for the Hover Task.

4. An investigation of the effect cueing on the subjective assessment of fidelity 5. Development of metrics for subjectively perceived fidelity 6.Development of an overall methodology for fidelity



Members of the HC/AG-21 group are:

University of Liverpool	University of Liverpool		TuDelft	NLR	DLR	ONERA	ONERA	CAE	Thales	able:
M White	G.Meyer	M. Pavel	O. Stroosma	J. vd Vorst	C. Seehof	F. Cuzieux	B. Berberian	M. Theophanides	S. Richard	GARTEUR Responsable:



NLR

J. Haakkart

DLR









Interest of the research

AG-22 investigates methods to better understand and predict the obstacles-rotorcrafts relative influence.

Background

helicopter is limited in some direction by terrain or by the presence or obstructions, natural or marimade. The presence or obstructions, natural services, ship-based rolorcraft operations are some examples of near-Helicopters are routinely employed in missions within "confined areas", regions where the flight of the ground and near-obstacle operations.



obstacte in the vicinity of the ground may result in: high compensatory workload for the pilot, degradation of the handling qualities and performance of the aurounding unstated forces on the structure of the surrounding obstactes. These forces are of aerodynamic nature and arise from the interaction between the wake induced by helicopter from the obstacles and the ground are the main factors due to which the wake generated by the The wind conditions, the distance and the height of the the rotor and the airflow around the obstacles.

and transport speed. The instabilities that can arise from these forces affect the rotocraft and/or the load them these forces affect the rotocraft and/or the load safety reasons, but also when a controlled attitude of A helicopter sling load is another, however particular, case of obstacle subject to forces produced by its interaction with the rotor wake. Once airborne a sling load comes under the influence of aerodynamic forces and moments associated with its size, shape, mass, the load is required.

Several publications address the problem of the helicopter ground effect in confined areas, the majority of them concerning investigations of the helicopter-ship databases for the validation of numerical methodologies, their accessibility is uncertain, and do interactional problem. Nevertheless, references of the evaluation of forces acting on obstacles in rotor wake are scarce. Likewise, there are few experimental not provide force measurements on obstacle surfaces.



DLR

(Internet internet in

Programme/Objectives

Results

The principal objective of HC-AG22 is then to promote activities which could contribute to fill these gaps. This will be accomplished by investigating, both numerically

Each experiment covers different aspects of the rotor wake/obstade interaction. There is a strong collaboration in experimental tests between POLIMI and UOG (exchange of personnel). The cubold obstacle is

> hovering helicopter rotor from the standpoints of both the phenomenological understanding of the interactional process and the evaluation of the the effects of the confined area geometry on a and experimentally

put at disposal by DLR.

POLIMI TEST

D

the downwash and its influence on the forces acting forces acting on surrounding obstacles;

.

- on a load, loose or sling, at low to high separation distances from the rotor disc. The project, started in November 2014, has a duration of three years during which the following activities are
- application and possible improvement of computational tools for the study of helicopter rotor application carried out .

The thrust of a helicopter rotor hovering above an obstacle is increased wrt both an OGE and IGE

ONERA TES'

rotor. The thrust of a rotor hovering aside of or rotor but is reduced wrt a IGE rotor. The reason lies surrounded by obstades is increased writto an OGE

- set-up and performance of cost-effective wind tunnel wake interactions with obstacles,
- test campaigns aimed at producing a valuable experimental database for the validation of the numerical methodologies applied, .

On-obstacle pressures

Flow Visual

in the wake recirculation induced by the side walls of

the obstacle;

The ground pressure is the highest below the rotor. It reduces gradually away from the rotor but

side wall pressure is positive about the ground/side wall comer but becomes negative at higher z

because of the wake recirculation.

TI NUMBER ADDRESS OF THE OWNER

Contract of the

;

increases again in the vicinity of a side wall. The

The know-how acquired by the HC/AG-17 about the wake modelling in the presence of ground obstades, was capitalized and sets-up the basis for this new final validation of the numerical methodologies. research activity.


The work programme is structured in four work packages:

- all the obligations concerning the project management and the dissemination of the results; WP0 - Management & Dissemination: fulfilment of
 - Enhancements: preparation phase during which partners are involved in literature review and WP1 - Preliminary Computations & Code preliminary computational activities; .
 - WP2 Wind Tunnel Test Campaigns: performance of the following four wind tunnel test campaigns:
- 1. HOGE/HIGE rotor with a loose/sling load (CIRA);
- 2. HIGE rotor in proximity to a square-shaped
 - obstacle (ONERA);
- HIGE rotor in proximity to an obstacle in wind-on ei

 - conditions (PoliMi);
- HIGE rotor in proximity to an obstacle in wind-off
 - conditions (Univ. Glasgow).
- WP3 Final Validation of Codes: final validation of

.

- the numerical tools proposed by partners.



ONERA THE PROVEN ALROSPACE LAB




-NWW-INI


11111,1111

K. Pahlke



NLR NTUA ONERA DLR







Wake recirculation

Thrustincrease in IGE

þ

Grand Perman - Anton () or 8 a

...

WANK

1







The rotor-obstacle interactional process requires lengthy calculations to reach a converged solution (> 15 revs.);

.

HC/AG-22: Forces on Obstacles in Rotor Wake

Action Group Chairman: Antonio Visingardi (a.visingardi@cira.it)

Inviscid potential methods require a specific modelling of the wake-obstade interaction and the

inclusion of viscous effects.

. 1

1 UOG TESTS Numerical PIVs

1

42

HC/AG-23: Wind Turbine Wakes and Helicopter Operations

Action Group Chairman: Richard Bakker (richard.bakker@nlr.nl)

nterest of the research

AG-23 investigates the impact of large wind turbine wakes on the flight safety of rotorcrafts.

Background

The amount of energy produced by wind turbines is all on the rise and servers to controlue to do so in the near future. In addition the rolor size of wind turbines increases, with current rolor diameters that may range up to 126m.

services, police surveillance and fire fighting helicopters etc., where they may encounter the air At the same time we see the development that helicopters operate more and more in nonregulated airspace with the advent of medical air

with wind turbine wakes is increasing, showing the need for a detailed study on the interactions of rotorcraft and the wind turbine wake. wind turbine wakes at some moment in time. Ultimately the likelihood of air traffic encounters More and more wind farms consisting of a large number of wind turbines are spreading across the North Sea. Also the military with their low level flying exercises are more likely to come upon the wakes from wind turbines.

its effect on helicopter flight with regard to stability, handling quality and safety has not yet been performed. The Action Group under the Garteur An extensive study of the wind turbine wake and Group of Responsables Helicopters (GoR-HC) will aim to investigate the issue. This will be done by performing a survey on the wind turbine wake characteristics and using this data for the dentification of relevant flow phenomena for the study of its effects on rotary flight.



Programme/Objectives

Objectives

wakes and helicopter - fixed wing tip vortex encounters, not much research has been done on the Despite the amount of literature on both wind turbine interactions of wind turbine wakes and helicopter

The aim of the Action Group is to set up a team of researchers from universities and research institutes

Perform a survey of available experimental and analytical wave data for typical wind turbines. Collect and assemble the data to produce a database of wind turbine wake properties. Identify appropriate wake characteristics with regard to the effect it has on the to cooperate and perform the following activities:


 Define representative test cases for a wind turbine and helicopter combination. Several combinations of small/large helicopter and wind turbines, depending on available experimental data, available helicopter models, pilot-in-the-loop facilities etc. should be helicopter flight characteristics

piloted simulator experiments and analyse the effects of wind turbine wake on the stability, handling qualities and safety pue computations considered •Perform

0.1 W NO

> Validate the results of the computational tools and The group should provide recommendations for legislation and disseminate the findings to the simulator trials with available experimental data. aspects of a helicopter

appropriate authorities and parties concerned. 2












TUDelft Deferrate of Deferrate of









A reference wind turbine (NREL5), a reference helicopter (BO105, and a set of test cases to be studied has been selected

- An overview of wind turbine wake characteristics, methods and lools has been prepared. Both analytical, computational and experimental data has been collected.
- Computed wind turbine wake velocity fields using a variety of CFD tools and with different prepared and are available to the partners to use for helicopter-wake encounter simulations. methodologies have been

The kick-off of the Action Group HC-AG23 took place 6 November 2014

r/R = 0.800

Ind CL - Wild - Z Ind CL - Wild - Z Ind CL - Wild - Z Ind CL - Wild - Z

+++++

0.15

0.2

 Helicopter - Wind turbine wake piloted simulations. 2. Wind turbine wake experiments and computations

Helicopter - Wind turbine off-line simulations

1. Wind turbine wake identification

The programme consists of 5 work packages 0. Project Management and Dissemination

Programme

- Evaluating the effect of the WT wake on a helicopter rotor entening the WT wake effects have been evaluated in terms of hub loads (thrust, torque) and foil, pitch and yaw moment coefficients. of the rotorcraft.
 - Computations of a helicopter-wake encounters and the resulting attitude rates.
- implementation of a wind turbine wake and a helicopterfor use in a full-scale simulator. the for made Preparations have been
- Study for the definition of objective criteria to assess handling qualities in a wind turbine wake has been conducted.

18

270

180 27 Azimuth Angle [deg]

8

0.05

>

NLR J. Hakkaart





DLR











HC/AG-24: Helicopter Fuselage Scattering Effects for Action Group Chairman: Jianping Yin (Jianping.yin@dlr.de) Exterior/Interior Noise Reduction

interest of the research

AG-24 investigates how the helicopter rotor noise propagates in presence of the fuselage.

Background

helicopter during its operation is noise generation. Both the main and the tot Both the main and the tail rotors (including Fenestron) of a helicopter are major sources of noise and contribute significantly to its ground noise footprint. With rising concern for environmental issues and increasingly stringent noise regulation, helicopter noise has gained importance in comparing with performance, safety and reliability

generation and the reduction of the noise. Extensive work, both theoretical and experimental helped to deepen the understanding of the noise the noise spectra and directivity, the research effort towards the scattering of noise, especially the scattering of tail rotor noise has not been has been recognized as a significant influence on generating mechanisms. Even though the scattering of noise generated by helicopter rotors main research effort in the past was concentrated on the helicopter rotor noise studied extensively The

advanced analysis tools that overcome the so-called free-field limitation of dassical acoustic analogy methods are required. For this purpose, validations of the tools with the experiment data need to be conducted. Until now little activities for generating such database for validation are conducted. Moreover, the evaluation of the scattered accustic field is of interest for the prediction of the internal noise in the fuselage and parts of the fuselage and thus estimate the effect of a wall impedance on the external noise levels. require a particular care in the choice of the wave model. Concerning the helicopter interior noise, different physical sophistication levels require the accurate knowledge of the acoustic pressure distribution on To accurately predict the effective helicopter external noise under the influence of the fuselage. its vibrations that, in turn, are a source of interior noise. In addition, the possibility to develop and acoustically treated panels (liners) on some the external skin of the fuselage, and this can be only predicted through an accurate external noise vibro-acoustic numerical analyses of iputation. install

Programme/Objectives

Objectives

noise

present research work will address

The

- establish unique quality database for unsteady scattered acoustic pressure on the fuselage and in propagation in presence of the fuselage. The principal objective of HC-AG24 is then to promote activities to: the far field as well as flow field, including flow
- validated prediction design tools for main and tail rotor noise under influence of fuselage - including refraction and convection effect, main/tail rotor interactions;
 - proof of rotor noise reduction through adding acousticabsorbing liner on the part of fuselage.
- The timescale for the project is three years during which the following topics are to be addressed Investigate the capability and reliability of tools
- capable of predicting the effects of noise scattering problems:
- of numerical benchmark cases and incorporation of the convective flow Perform computations effects; .
 - Study the possibility to account for a surface impedance;
- Define representative test cases for generating a data base with a generic configuration, including sound pressure and flow field data



The work programme is structured in three work packages: > WP 1: Simulation on the acoustic scattering effect	Code adaptation & prediction
pro	adapt
The work packages: > WP 1: S	Code

Three technical review meetings were conducted since the beginning of the action group. The following results

were achieved during this period

The action group started the activities in 1st of January 2015.

Results

Description of available analytical, experiment test cases including database completed and Specifications on the common simulation for the sphere scattering defined and the results of sphere simulation completed and compared. In addition The Sphere scattering tests composed of 3 spheres, two support systems, and two noise sources were conducted and the results published

distributed;

N

- various of noise scattering of Evaluation
 - components using validated codes .
- WP 2: Wind Tunnel Tests & Synthesis
- Model preparation
- Test preparation
- Model setup and installation
- Test data compilation & distribution Test matrix & instrumentation Test conduct

The generic helicopter and model tail rotor were manufactured; tests for generic helicopter with three different sources will be made in Sep. 2017; Specifications on the test for the CARTEUR helicopter scattering defined; The abstract related to the group activities in terms of the simulations and experiments is accept for

in ERF 2016;

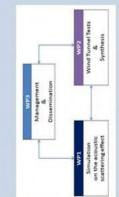
4

ui. 10

the comparison results published in ERF 2016;

e

- Test data analysis
- NP 3: Management& Dissemination
- Action group Management Exploitation & Info dissemination Technology Implementation Plan (TIP)



CIRA (Vice Chairman) CNR-INSEAN


M. Barbarino

DLR (Chairman) NLR

J. Yin H. Brouwer G. Reboul C. Testa

ONERA

Politecnico di Milano Roma TRE University







ONERA

DLR

Marine Technology Research Institute MEZZNI.





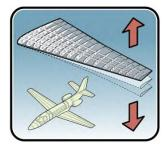
4 publications and 7 reports were produced

AHS 2017;

-

Members of the HC/AG-24 group are: (only contact persons are listed here)

5.5 Group of Responsables – Structures and Materials (SM)



GARTEUR

The GoR SM is active in initiating and organising aeronautics oriented research on structures, structural dynamics, acoustics and materials in general. Materials oriented research is related to material systems primarily for the airframe but also for the landing gear and the engines; it includes specific aspects of polymers, metals and various composite systems. Especially the integration of new functionalities is a key to further enhance the performance of materials. Structural research is devoted to computational mechanics, loads and design methodology. Research on structural dynamics involves vibrations, response to shock and impact loading, aeroelasticity, acoustic response and adaptive vibration suppression.

The group is active in theoretical and experimental fields of structures and materials to strengthen development and improvement of methods and procedures. Of great importance is the mutual stimulation of the diverse scientific approaches. Experiments give new insights into the mechanisms of structural behaviour that can be included in improved theoretical models. Finally, the theoretical results must be verified and validated by comparison with results from suitable experiments or trials.

The activities within the Action Groups cover several aspects of new technologies, new structural concepts and new design and verification criteria. Recent and current work is devoted to:

- High-velocity impact;
- Fatigue and damage tolerance assessment of hybrid structures;
- Damage repair in composite and metal structures;
- Bonded and bolted joints;
- Additive layer manufacturing.

Material properties of components produced with additive manufacturing technologies, especially fatigue properties, are a key issue for most applications. The Exploratory Group 43 will build up knowledge, skills and corresponding demonstrator products in the field of metal AM processes and materials in order to support manufacturing industry and increase its competitiveness.




Figure 3: Illustrations of the Group of Responsables "Structures and Materials"

During 2016 GoR - SM monitored the following Action Groups:

- SM/AG-34 "Damage repair with composites": This AG started in the second half of 2012 and originated from SM/EG-40.
- SM/AG-35 "Fatigue and Damage Tolerance Assessment of Hybrid Structures": This AG started in March 2012 and is a result from SM/EG-38.

For these two Action Groups one-page summary posters are included on the following pages.

The situation regarding Exploratory Groups and new topics under review was as follows at the end of 2016:

- GoR SM Exploratory Groups:
 - SM/EG-39: Design for high-velocity impact on realistic structures. EG 39 has been put on hold until Imperial College secure the necessary funding to manage the project.
 - SM/EG-42: Bonded and bolted joints. This EG was initiated by FOI and was formally started at the GoR autumn meeting 2013. Due to recent reorganisations, FOI will not be able to manage or even participate in the AG. Based on the member feedback a reorientation of the EG with a

focus on bonded joints is to be discussed. A new partner who will take over the management of the EG is sought. Currently EG-42 is on hold.

- SM/EG-43: Development of additive layer manufacturing for aerospace applications. This EG was formally started at the GoR autumn 2014 meeting and the first EG-43 meeting was held on 10th April 2015. An AG proposal is under preparation.
- New Topics: The following topics for future Exploratory Groups are under discussion:
 - Multi-functional Materials with a focus on improving the electrical conductivity and structural health monitoring (SHM);
 - Multi-scale dynamics of joints: modelling and testing;
 - New Methodologies for thermal-mechanical design of supersonic and hypersonic vehicles;
 - Composite fire behaviour;
 - Structural uncertainties;
 - Aeroelasticity and aero-servo-elasticity; and
 - Thin ply laminates



The membership of GoR-SM in 2015 is presented in the table below.

Chairman		
Peter Wierach	DLR	Germany
Vice-Chairman		
vacant		
Members		
Domenico Tescione (from May 2015 on)	CIRA	Italy
Aniello Riccio ¹	Univ. II Naples	Italy
Bert Thuis	NLR	The Netherlands
Javier Sanmilan	INTA	Spain
Tomas Ireman	SAAB	Sweden
Joakim Schön	FOI	Sweden
Jean-Pierre Grisval	ONERA	France
Industrial Points of Contact		
Caroline Petiot	Airbus AGI	France
Matthias Jessrang	Airbus	Germany
Roland Lang	Airbus DS	Germany
Massimo Riccio	Alenia	Italy
Lue Hestemana	Fokker	The Night of the
Luc Hootsmans	TORRET	The Netherlands
Angel Barrio Cárdaba	Airbus DS	Spain
Angel Barrio Cárdaba	Airbus DS	Spain

¹ Associate Members

Table 6 Membership GoR-SM in 2016



48

SM/AG-35: Fatigue and Damage Tolerance Assessment of Hybrid Structures

Action Group Chairman: Jaap Laméris

(jaap.lameris@nlr.nl)

Background

the load A major challenge in the fatigue analysis and subsequent fatigue testing of hybrid structures originates from the differences in deriving fatigue spectra for metal and composites and incorporation of required environmental Specifically, following aspects can be addressed: composites. factors for

- usually are not. If it is decided not to perform fatigue- or residual strength tests Composite structure is sensitive to Via Material scatter for composites is much larger than for metals, this is usually metal parts which aspects covered by a combination of a life factor to avoid non-linear behaviour of test set-up environmental factors on the applied loads? and a load enhancement factor. However, and too high stress levels in the metal parts into account environmental conditions, under these conditions, be taken should N
- and for a load spectrum reduction technique Spectrum truncation levels must be different for metals and composites. Where In general, damage growth in composite materials is most sensitive for compressioncompression cycles, where metal fatigue initiation and crack growth are more tension-tension cycles. A generic process covering both aspects should be discussed. tension-compression 2 respected. sensitive 4

composites experience high damage from crack retardation after application of a high peak loads, metals will experience severe load condition.

Since metals are most sensitive to fatigue damage, it is often chosen to relax one or some of the aspects from the list above for the operational strain levels in new composite using improved material systems, v increase, the validity of this composite fatigue justification. However, since approach will be limited in the near future. constantly designs,

DLR

Programme/Objectives

The main objectives are listed below. Objectives

- Examination of the capabilities and benefits of a Validation of the basic assumptions for any applied spectrum manipulation techniques; .
- Determination of the optimum way to account for probabilistic approach; .

thermal loads in a non-thermo test set-up; leading to a joint 'best practice' approach for testing of hybrid airframe structural components

Task 1 Determination of a Test Spectrum

testing/justification as possible, for both the metal and composite structures, for both bolted and bonded joints. The benchmark spectrum will be equivalent to known definitions such as FALSTAFF (fighter wing) or TWIST (transport wing), modified for application to hybrid structure. Testing will be done on hybrid components, addressing all phases of static, fatigue and damage tolerance certification, using a number of derived spectra in order to investigate effects on A benchmark will be defined that will address as much aspects of fatigue and damage tolerance more complex fatigue and damage tolerance behaviour. if possible on Phase 2 Spectrum development Phase 3 Validation of assumptions Phase 1 Benchmark definition coupons and,

a maximum overall load increase should be

Task 2: Probabilistic approach

with virtual testing techniques can be used to (model parameters) will first be identified by means of a probabilistic sensitivity analysis. The probabilistic methods will then be applied on a failure model to determine the scatter in derived properties, from which allowable values can be obtained. In case of sufficient correlation with experimental data, the probabilistic simulation model allows for (extensive) Application of probabilistic analyses in combination incorporate scatter in material properties, loading, etc. virtual testing, reducing the number of tests required scatter sources in a fatigue material qualification program. most important The

Task 3: Environmental influences

As one of the most important effects of the environment on a hybrid structure, thermally induced interface loads due to the differences in coefficient of elongation between metals and carbon composites come in addition to the 'mechanical' loads. In nonthermo fatigue testing, it is a challenge to apply these oads mechanically.

Phase 1 Identification of the thermal stress condition Phase 2 Impact on fatigue life Phase 3 Testing

Results

practice' approach for full scale fatigue testing of The AG should results in establishing a joint 'best hybrid airframe structural components.

tourth progress meeting on 22-09-2015 in Lynkoping. In June 2016 the fifth progress meeting was held at the NLR premises in Amsterdam. The next project meeting is planned The second progress meeting was held at DLR on 19-05-2014 in Cologne and the third progress meeting was at Fokker Aerostructures at Papendrecht on 12-11-2014. SAAB hosted the meeting was at for Jan/Feb 2017

Task 1: Determination of a test spectrum A conceptual definition of a specimen geometry was proposed by Fokker/NLR in order to be able Fokker/NLR on 3 test approaches (application of probabilistic analyses in combination with virtual concerns validation by testing and is planned for requirements associated with a hybrid (metal-CFRP) fatigue test. The first part of the work of reporting is almost completed. The second part to observe the behaviour of the test specimen testing techniques) has been completed and with respect to the various (conflicting) 2017

The DLR contribution on a probabilistic approach (metal/composite) is in the testing phase. A PhD student is currently working on the completion of is ongoing. The work on hybrid joints Task 2: Probabilistic approach this task

The work of FOI/SAAB on uni- and biaxial loading of bolted joints (SAAB simulation, FOI testing) has finished except for the reporting which is Task 3: Environmental influences planned for 2017

SAAB

(E)X

AEROSTRUCTURES

6 GARTEUR SUCCESS STORIES AND LINKS TO OTHER EUROPEAN PROGRAMMES

This chapter provides two examples of GARTEUR success stories, in addition to illustrations of the connections between European projects and GARTEUR AGs.

6.1 GARTEUR success stories

GARTEUR Action Groups, AD AG52 and SM AG33 represent two success stories from 2016. Both groups demonstrate the highly innovative research and broad European collaborations that are typical of GARTEUR AGs. While AD AG52 investigated optimization methods for non-conventional aerodynamic designs, SM AG33 provided valuable contributions to the European project ECOMISE in their search for a new production system for thermoset composite manufacturing and post-processing.

6.1.1 GoR AD AG52: Surrogate-Based Global Optimization Methods in Aerodynamic Design

Motivation and objectives

Surrogate-based Global Optimization (SBGO) methods have a high potential to find the global optimum, even in noisy environments, independently from the initial configuration, at a relatively low cost. This makes the methods ideally suited for the search of non-conventional designs.

The objective of this Action Group was to investigate and analyse the feasibility and possible contributions of SBGO methods in an early phase of the aerodynamic design.

Collaboration and dissemination

The main success of the group is demonstrated in its dissemination activities. Partners have presented their SBGO results in ECCOMAS, EUROGEN and EUCASS, and specific Mini-symposiums on Surrogate-based optimization methods were organised at ECCOMAS 2014 and 2016, and EUROGEN 2015 and 2017. A total of 14 papers were published during the group's duration. It has allowed opening the group research to the rest of the community in this topic, and, in addition, it has been an incentive for the involved researchers.

The group was chaired by Esther Andres (INTA) with a very intensive support from the vice-chair, Emiliano Iuliano (CIRA). The close collaboration within the group allowed detailed validations and cross-comparisons.

GROUP FOR AERONAUTICAL RESEARCH AND TECHNOLOGY IN EUROPE FRANCE GERMANY ITALY THE NETHERLANDS SPAIN SWEDEN UNITED KINGDOM

Brief summary of results

GARTEUR

First, the surrogate models are validated by comparing surrogate model results with full-blown CFD results (see Figure 4). The next step is to compare the different SBGO approaches. As shown in the left part of Figure 5, the optimization process combines surrogate and CFD models to evaluate the design. Best results are achieved by the adaptive Kriging and SVMr optimization approaches in RAE2822 and inviscid wing from the Drag Prediction Workshop (DPW). In the case of the DPW wing in viscous conditions, Kriging-based and High Order SVD-based approaches showed the best performance (see the right part of Figure 5).

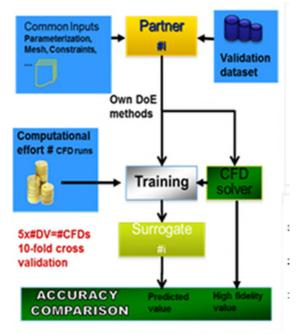


Figure 4 Surrogate models validation strategy (common inputs and dataset were used for surrogate validation). A 10-fold cross validation strategy has been applied, limiting the number of CFD runs to five times the number of design variables in the optimization problem

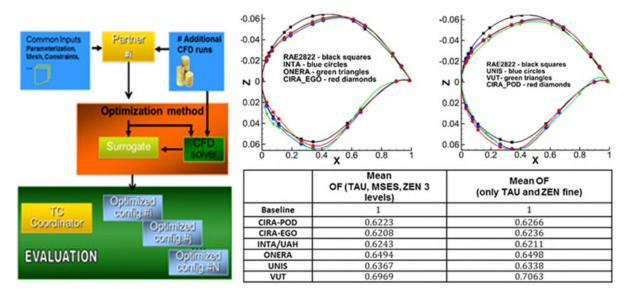


Figure 5 Flowchart of the SBGO comparison process (left) and optimization results for the RAE2822 test case(right). The flowchart shows how the comparison of the optimization results was performed and the table displays the mean objective function computed with different solvers (TAU, MSES and ZEN)

Final report

All the details on AG52 results are provided in the final report, to which the following people contributed: Esther Andrés, Daniel González, Mario Martin (INTA), Emiliano

Iuliano, Davide Cinquegrana (CIRA), Gerald Carrier, Jacques Peter, Didier Bally (ONERA), Olivier Amoignon (FOI), Petr Dvorak (VUT), David Funes (AIRBUS-Defense and Space), Per Weinerfelt (SAAB), Leopoldo Carro, Sancho Salcedo (UAH), Yaochu Jin, John Doherty and Handing Wang (UNIS).

Conclusions and next steps

The group has reached its objectives: the partners have gained a better understanding and improved capabilities of SBGO techniques and their application to aerodynamic shape optimization.

With the acquired knowledge and capabilities, most of partners are interested in continuing their research on the potential application of surrogate modelling approaches for uncertainty quantification and robust design. It will be discussed if an exploratory group is created for a collaborative research on these topics and, in this way, outputs from related European projects, such as UMRIDA (Uncertainty Management for Robust Industrial Design in Aeronautics) and UTOPIAE (Uncertainty Treatment and Optimisation in Aerospace Engineering) will be taken into account in order to complement their activities.

6.1.2 GoR SM AG33: RTM Material Properties During Curing

The SM AG33 played an important role in the initialization of the EC project "ECOMIZE". The project was successfully completed in 2016. Besides the GARTEUR partners DLR and NLR additional industrial partners joined the consortium underlining the relevance of this research topic. In total 11 partners from 6 counties worked together from 2013 until 2016 to make this project a success.

Within current composite part development and manufacturing processes a disproportional high effort is implied in order to find optimal process parameters and to meet required qualities and tolerances of high performance light weight structures.

The ECOMISE project proposes a breakthrough production system to enable next generation of thermoset composite manufacturing and post-processing. Within this new approach high precision process techniques for advanced dry fiber placement (AFP), infiltration (RTI/ RTM) and curing will be developed in order to maximize process efficiency at reduced costs and production time due to less material consumption, higher reproducibility, less energy, less waste and less rework.

In detail, innovative online process monitoring systems, probabilistic process simulation methods as well as a new method for in-situ structural evaluation of resulting composite properties will be developed, followed by a new knowledge-based method for in-situ process adjustment with respect to initial structural requirements. In this novel way, the

GROUP FOR AERONAUTICAL RESEARCH AND TECHNOLOGY IN EUROPE FRANCE GERMANY ITALY THE NETHERLANDS SPAIN SWEDEN UNITED KINGDOM

required structural performance of the final composite product can be linked and assured during every manufacturing step, yet serving qualification issues at the earliest stage. Advanced characterization and testing techniques will be utilized and tailored to evaluate the process efficiency for required product quality by focusing on process robustness and throughput rate. Hereupon, the reduced carbon footprint is evaluated during manufacturing and in-service.

The resulting economic benefits of the ECOMISE approach will be evaluated and demonstrated by pilot implementations for industrial use-cases, considering particularities for volume part (automotive), large part (aeronautic) and thick complex part (marine) productions. Here, a significant impact is expected for SME and industry end users and suppliers of composite structures as well as of facilitators providing measurement systems and software solutions.

The objectives for this project were to achieve higher utilization of composites with improved performance without cost increase and to ensure a decrease of raw materials, energy consumption and emission during manufacturing. Figure 6 compares the approach of state-of-the-art manufacturing process with the ECOMISE process.

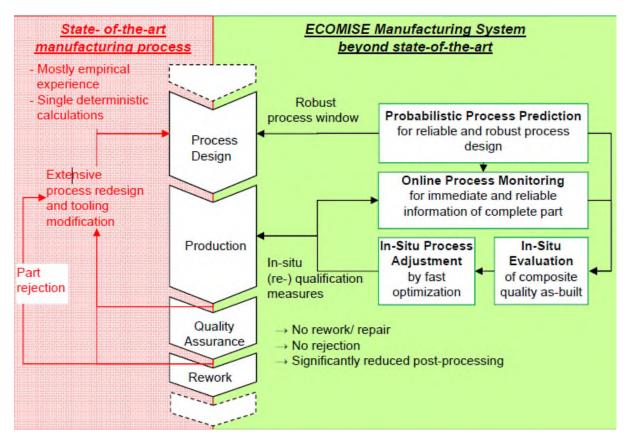


Figure 6 The ECOMISE manufacturing process

6.2 Links with other European Programmes

GARTEUR projects have had strong links with EU Framework projects for over three decades. As GARTEUR does not provide financial support for their projects it is necessary for the GoRs to investigate funding opportunities from the EU or other sources as illustrated in Figure 7 below.

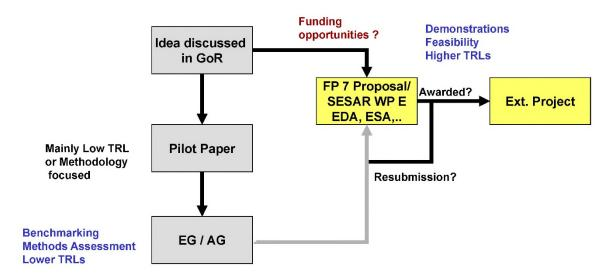


Figure 7 Illustration of how links are established between GARTEUR and other European programmes

The main focus for GATEUR is to promote low TRL topics and benchmarking of methods. The availability of funding for such projects within the EU Framework programmes varies over time, however as shown in the technical reports from the GoRs in the previous section and in greater detail in the accompanying Annexes, knowledge and methods developed within the GARTEUR projects are the basis for participation in projects on higher TRL levels. Figures 8 to 10 are additional illustrations of the links between GARTEUR Action Groups and EU projects, as provided by GoR Aerodynamics and GoR Helicopters.

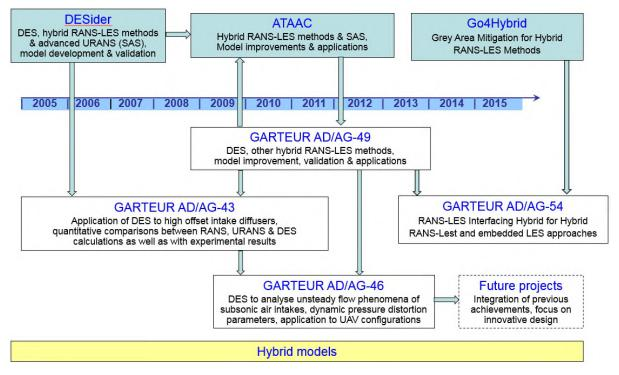


Figure 8 Links between EU-projects/proposals and GARTEUR AD/AG-43, AD/AG-46, AD/AG-49 and AD/AG-54

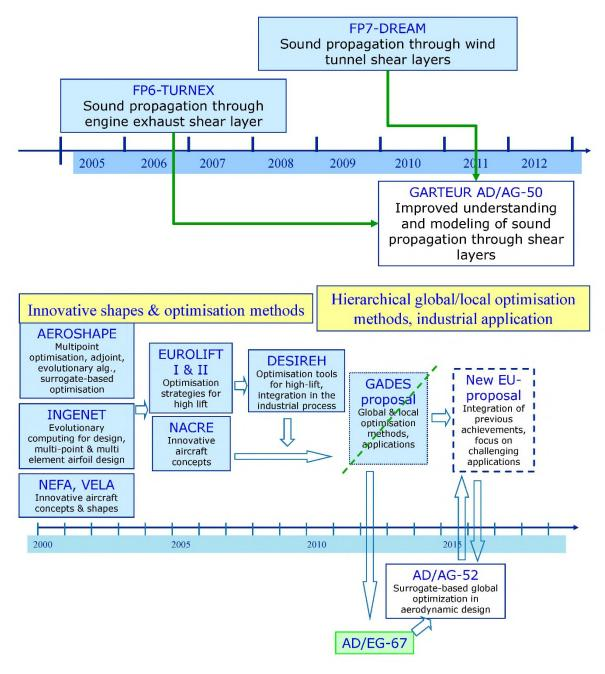


Figure 9 Links between EU-projects/proposals and GARTEUR AD/AG-50 and AD/AG-52



Field	`90	`95	`00	`05	`10	`15
Passenger comfort - Internal noise, vibr.	ASANCA II RHINO	IDEA-F	PACI FAC		AG 20 AG 19	
Greening -CO2, NOx External noise, HE			ENABLE F HORTI/ Silence		CLEANSKY	CS2
Aerodynamics	HELISHAPE	EROS ROSAA		TEEN		G 24
AG 04	24000	HELIFUSE		GOAHEAD		G 22
Safety				AG 15 -		G 23
FP2	FP3	FP4 FP	5 FP6		FP7	

Field	`90	`95	`00	`05	`10	`15
Avionics ATM Systems				PEGASE OPTIMAL	ALICIA ON- WINGS SESAR	
Gear/		ASETT	TRISID			
Drive		FACET	DART			
AG03 AG05 Flight Physics	AG06 →	AG09	RHILP ADYN TILTAERO ACT-TILT		ICETRIP	CS2
Human Factors	AG07	+→ RESPECT	AG11	AG16 -		521
FP2	FP3	FP4 FP	5 FP6		FP7	

Figure 10 Relation between HC/AGs and EU projects

7 REFERENCES

GARTEUR

- EDA, 2016a. Annual Report 2016. Available at: https://www.eda.europa.eu/.../eda-2016-annual-report-final.
- EDA, 2016b. Member states. Available at: https://www.eda.europa.eu/Aboutus/who-we-are/member-states.
- EDA, 2016c. Military perspectives on SESAR. *Latest-press-releases*. Available at: https://www.eda.europa.eu/info-hub/press-centre/latest-press-releases/2016/02/22/military-perspectives-on-sesar.
- EDA, 2016d. Military Single European Sky community meets at EDA. *Latest-press-releases*. Available at: https://www.eda.europa.eu/info-hub/press-centre/latest-news/2016/05/31/military-single-european-sky-community-meets-at-eda.
- EDA, 2016e. Remotely Piloted Aircraft Systems. *Latest-press-releases*, p.25 August. Available at: https://www.eda.europa.eu/what-we-do/activities/activities-search/remotely-piloted-aircraft-systems---rpas.
- OCCAR-EA, 2016. News. Available at: http://www.occar.int/news.

8 LIST OF TABLES AND FIGURES

Table 1 Awardees of GARTEUR Certificates	7
Table 2 Membership of GoR AD in 2016	. 19
Table 3 Membership of GoR AS in 2016	. 29
Table 4 Membership of GoR FM in 2016	. 32
Table 5 Membership of GoR HC in 2016	. 37
Table 6 Membership GoR-SM in 2016	47
Table 7 GARTEUR Action and Exploratory Groups – 6 year rolling plan	60
Table 8 Participation in Action Groups by organizations	61
Table 9 Resources deployed within Action Groups: person-month and other costs in	
k€	62

Figure 1 Illustration of the Group of Responsables Aerodynamics 1	6
Figure 2 Illustrations of the Groups of Responsables Helicopters	5
Figure 3: Illustrations of the Group of Responsables "Structures and Materials" 4	5
Figure 4 Surrogate models validation strategy (common inputs and dataset were used	
for surrogate validation). A 10-fold cross validation strategy has been applied, limiting	
the number of CFD runs to five times the number of design variables in the optimization	
problem	0
Figure 5 Flowchart of the SBGO comparison process (left) and optimization results for	
the RAE2822 test case(right). The flowchart shows how the comparison of the	
optimization results was performed and the table displays the mean objective function	
computed with different solvers (TAU, MSES and ZEN) 5	0
Figure 6 The ECOMISE manufacturing process 5	2
Figure 7 Illustration of how links are established between GARTEUR and other	
European programmes	3



Figure 8 Links between EU-projects/proposals and GARTEUR AD/AG-43, AD/AG-46,	
AD/AG-49 and AD/AG-5454	4
Figure 9 Links between EU-projects/proposals and GARTEUR AD/AG-50 and AD/AG-	
52	5
Figure 10 Relation between HC/AGs and EU projects56	3



9 APPENDIX

GROUP FOR AERONAUTICAL RESEARCH AND TECHNOLOGY IN EUROPE

UNITED

SWE

SPAIN

THE NETHERLANDS

ITALY

B

FRA

GARTEUR

9.1 Appendix 1 GARTEUR Organisation

								Structures & Materials (SM)	GoR SM members	DE chair 2016-17		SE (chair 2011-13)		ES	SE	NL	IT (Associated member)	N	Industrial Points of Contacts	SE	ES	NL	DE	SE	R	UK	DE	SE	
Updated 20 th December 2016			United Kingdom	L. Barson	M. Scott	S. Weeks S. Pendry		Structures & A	GoR SM	P. Wierach	J.P. Grisval			an		\$2		B. Thuis N	Industrial Poin	H. Ansell S	laba	mans		-			50	R. Olsson S M Dioto	TAT: IMICCIO
	lcolm Scott, UK rge Kwofie, UK		Sweden	A. Blom	E. Bernhardsdotter	J. Stjernfalk E. Lindegren		Helicopters (HC)	GoR HC members	FR chair 2017-18		IT (chair 2013-14)	NL	DE	IT	DE	FR	UK	Industrial Points of Contacts		ove								
ION	XC Chair: Mr. Malcolm Scott, UK Secretary: Mr. George Kwofie, UK		Spain	B. Marques	F. Muñoz Sanz	J.F. Reyes-Sánchez		Helicopt	GoR HC	P. Beaumier	M. White	L. Notarnicola	J. Hakkaart	K. Pahlke	A. Antifora	P. Krämer	O. Parnet	RH. Markiewicz	Industrial Poi		HC IPoCs included above								
GARTEUR ORGANISATION		GARTEUR COUNCIL	Netherlands	M. van Weelderen	K. Wijnberg	H. van Leeuwen C. Beers	GROUPS OF RESPONSABLES	Flight Mechanics, Systems & Integration (FM)	GoR FM members	NL chair 03/2015 - 2016 P. Beaumier	DE	IT	SE	FR	FR				Industrial Points of Contacts	ES	FR	DE	SE						
ARTEUR (ingdom	GARTE	Italy	L. Vecchione	L. Paparone	D. Cuechi	GROUPS OF	Flight Mechanics,	GoR F	R.C.J. Ruigrok	B. Korn	L. Verde	M. Hagström	P. Mouyon	E. Cortet				Industrial P	F. Asensio-Nieto	L. Goerig	M. Hanel	TBD						
	UR Chair Country 2016-2017: United Kingdom Council Chair: Mr. Louis Barson, UK	-	Germany	J. Bode	F. König	H. Konrad H. Hueners		Aviation Security (AS)	GoR AS members	IT chair 2017-18	FR chair 2014-16	DE	DE	ES	SE	NL			Industrial Points of Contacts		uded very soon								
	GARTEUR Chair Country 201 Council Chair: Mr. Lo		France	C. Griseri	O. Vasseur	H. Consigny P. Desvallees		Aviation Se	GoR AS	A. Vozella	V. Wiels	I. Ehrenpfordt	B. Eberle	F. Muñoz Sanz	A. Eriksson	R. Wiegers			Industrial Poi		AS IPoCs will be included								
	GAR		Function	Head of Delegation	XC Member	Other Members of Delegation		Aerodynamics (AD)	GoR AD members	NL (chair 2016-17) A. Vozella	ES (vice-chair)	UK (chair 2014-15) I. Ehrenpfordt	SE (chair 2012-13) B. Eberle	FR	IT	DE	DE	SE	Industrial Points of Contacts	DE		IT	FR	FR	UK	UK			
								Асгодуп	GoR AI	H. van der Ven	F. Monge Gómez	F. Ogilvie	T. Berglind	E. Coustols	G. Mingione	K. Richter	G. Schrauf	P. Weinerfelt	Industrial Po	T. Berens	L.P. Ruiz-Calavera	N. Ceresola	M. Mallet	D. Pagan	N. Wood	C. Newbold			



9.2 Appendix 2 Overview of GARTEUR Technical Activities

The tables below show the rolling plans for GoR AD, HC and SM.

GoR AD

Number	Торіс	2013		2014	2015	2016	2017	2	2018
AD/AG-51	Lamiminar-Turbulent Transition in Hypersonic flows								
AD/AG-52	Surrogate-based Global optimisation methods in preliminary designs								
AD/AG-53	Receptivity and Transition prediction								
AD/AG-54	RANS-LES Interfacing Hybrid for Hybrid RANS-LES and embedded LES approaches	EG69	→						
AD/AG-55	Countermeasures Aerodynamics			EG71 🗲					
AD/EG-70	Plasma aerodynamics								
AD/EG-72	Coupled fluid dynamics and flight mechanics simulation of very flexible aircraft configurations								
AD/EG-73	Secondary Inlets and Exhausts for ventilation								
AD/EG-74	Integration of innovative nozzle concepts with thrust vectoring								
AD/EG-75	Supersonic air intakes								

GoR HC

Number	Торіс	2013	2014	2015	2016	2017	2018
HC/AG19	Methods for Impr. of Struct. Modell. In-Flight Data						
HC/AG20	Simulation/Testing for design of passive noise absorption panels						
HC/AG21	Rotorcraft Simulation Fidelity Assessment						
HC/AG22	Forces on Obstacles in Rotor Wake	E	G32 =>				
HC/AG23	Wind Turbine Wake and the effect on helicopters	E	G32 =>				
HC/AG24	Helicopter Fuselage Scattering Effects for Exterior/Interior Noise Reduction		EG34 =>				
HC/EG28	Testing/Modell. for Internal Noise Investig.						
HC/EG29	HUMS						
HC/EG30	Simulation Fidelity	=> AG21					
HC/EG31	Conceptual design of Helicopters CoDHe		X///×				
HC/EG32	Forces on Obstacles in Rotor Wake		=> AG	22			
HC/EG33	Wind Turbine Wake and the effect on helicopters		=> AG	23			
HC/EG34	CFD based flow prediction for complete helicopters		X/////×				
HC/EG35	Helicopter Fuselage Scattering Effects for Exterior/Interior Noise Reduction		=>	AG24			

GoR SM

Number	Topic			1	012	20	013	2014	2015	2016	2017
SM/AG30	High Velocity impact										
SM/AG33	RTM material properties duri	ng curing									
SM/AG34	Damage repair in composite	and metal structure									
SM/AG35	Fatigue and damage tolerand	e assessment of hybrid structure									
SM/AG39	Design for high velocity impa	ct on realistic structure							→ AG 36		
SM/AG42	Bonded and bolted joints										
SM/AG43	Additive Layer Manufacturing										
	•							• • • •	•		
	Active	Extended	Closed			Ina	active		▲ Fin	alisation o	f report

Table 7 GARTEUR Action and Exploratory Groups – 6 year rolling plan

In addition GoR FM initiated two EGs in 2015 which are currently on hold; FM/EG-28 "Non-linear flexible civil aircraft control methods evaluation benchmark" and FM/EG-29 "Trajectory V&V Methods: formal, automatic control and geometric methods".

GoR AS are considering four EGs on the topics of Cybersecurity, CBE, Dazzling and RPAS.

9.3 Appendix 3 Participation in Action Groups by Nations/Organisations in 2016

		GoF	R (Number of	f Action Gro	ups)
Country	Participants	AD (5)	HC (6)	SM (2)	Total (13)
	ONERA	4	5	0	9
	Industry	3	1	0	4
France	Academia	1	0	0	1
	DLR	3	5	2	10
	Industry	5	0	0	5
Germany	Academia	3	1	0	4
	CIRA / CNR	4	5	3	12
	Industry	0	2	1	3
Italy	Academia	0	6	2	8
	NLR	2	6	5	13
	Industry	0	1	1	2
The Netherlands	Academia	0	2	0	2
	INTA	2	0	1	3
	Industry	1	0	0	1
Spain	Academia	0	0	0	0
	FOI	3	0	3	6
	Industry	2	0	3	5
Sweden	Academia	1	0	3	4
	ATI	0	0	0	0
	Industry	0	2	1	3
United Kingdom	Academia	3	9	1	13
	National Research				
	Establishments	0	0	0	0
	Industry	0	1	0	1
Non-GARTEUR	Academia	3	2	2	7

GoR	AG number	Research Establishment	Industry	Academic Institutes	Total
	51	3	1	3	7
	52	4	2	3	9
AD	53	3	2	2	7
	54	6	3	3	12
	55	2	3	0	5
	19	1	3	3	7
	20	4	1	1	6
нс	21	3	3	2	8
	22	4	0	4	8
	23	4	0	6	10
	24	5	0	2	7
SM	34	5	3	4	12
5141	35	3	2	0	5

Table 8 Participation in Action Groups by organizations

0.0	40	20	13	20	14	20	015	20	16	20	17*	20	18*
GoR	AG	pm	k€	20 pm 	k€								
	44	1	0										
	45	1	0										
	46	3	3	0	0								
	47	1	0	0	0								
	48	6	8	1	0								
	49	7	70										
	50	10	20										
	51	12	40	12	40	0	0	0	0				
	52	20	45	23	63	23	63	23	63				
	53	10	12	13	24	13	24	2	12				
	54			18	100	22	140	18	80	20	100	12	50
	55					16	24	18	24	16	24		
AD	TOTAL	71	198	67	227	74	251	61	179	36	124	12	50

9.4 Appendix 4 Resources deployed within Action Groups

GoR	AG	20	12	20	13	20	14	20	15	20	16	20	17
GOR	AG	pm	k€	pm	k€	pm	k€	pm	k€	pm	k€	pm	k€
	19	12	5	3	3	10		2		1		0	
	20	1	1	18	10	20	28	18	28	9	28	0	0
	21			15.5	0	14.5	10	6	10	4	8	0	0
	22							28	33	28	35	15	20
	23							18	1.6	17	1.3	18	0
	24							16.7	30.5	20.5	30.6	22	34
HC	TOTAL	13	6	36.5	13	44.5	38	88.7	103.1	79.5	102.9	55	54

GoR	AG	20	12	20	13	20	14	20	15	20	16	2017	
GOR	AG	pm	k€	pm	k€	pm	k€	pm	k€	pm	k€	pm	k€
	34	0	0	50	49	50	20	0	0	0	0	\	\
	35	1	1	10.5	16	11	41	10	35	10	35	\	\
SM	TOTAL	1	1	60.5	65	61	61	10	35	10	35	1	١

Table 9 Resources deployed within Action Groups: person-month and other costs in k€

9.5 Appendix 5 GARTEUR Reports

There were no GARTEUR technical reports completed in 2016. By the end of 2016 there were 162 reports available on the website and another 50 held by the secretariat as GARTEUR Limited. No GARTEUR Limited documents were declassified during 2016.

The 2015 Annual Report X/D 51, and the Annexes X/D 52 were published in May 2016.

9.6 Appendix 6 List of abbreviations

- AAR: Air-to-Air Refuelling ACARE: Advisory Council for Aviation Research and Innovation in Europe
- AG: Action Group
- ATI: Aerospace Technology Institute (UK)
- BEIS: Department of Business, Energy and Industrial Strategy (UK)
- CIRA: Italian Aerospace Research Centre
- CNR: National Research Council (Italy)
- DLR: German Aerospace Centre
- EDA: European Defence Agency
- EDRP: European Defence Research Programme
- EG: Exploratory Group
- EU: European Union
- ETP: European Technology Platform
- FOI: Swedish Defence Research Agency
- GoR: Group of Responsables
 - AD: Aerodynamics
 - AS: Aviation Security
 - FM: Flight Mechanics, Systems & Integration
 - HC: Helicopters
 - SM: Structures & Materials
- INTA: National Institute of Aerospace Technology (Spain)
- IPoC: Industrial Points of Contact
- MALE RPAS: Medium-Altitude Long Endurance Remotely Piloted Aircraft System
- NLR: Netherlands Aerospace Centre
- OCCAR: Organisation Conjointe de Coopération en matière d'ARmement
- ONERA: Office National d'Etudes et Recherches Aérospatiales (France)
- **RPAS: Remotely Piloted Aircraft System**
- R&T: Research & Technology
- RTD: Research & Technology Development
- SES: Single European Sky
- SESAR: Single European Sky Air Traffic Management Research
- SRIA: Strategic Research & Innovation Agenda
- TRL: Technology Readiness Level
- XC: Executive Committee



For further information about GARTEUR please contact: **secretariat@garteur.org** or go to **www.garteur.org**

Front cover image: © Airbus Back cover image: © Leonardo Helicopters